

Instructions

Reciprocal Licensee Registration and Reciprocal Participant Applications

The following instructions outline the steps for licensees:

- To register and apply as a Reciprocal Licensee, so that they may conduct sales to out
 of state medical cannabis program participants.
- Verify eligibility of reciprocal participants.
- Conduct a Patient Search.
- Submitting Reciprocal Participant Application(s).

Licensee Registration

- 1. Go to the Online Patient Portal at: https://mcp-patient-tracking.nmhealth.org
- 2. Click the Create an Account button.
- 3. Enter the account details:

NOTE: If the business is Cannabis Are Us then you will enter:

- a. First Name: enter the business name (example: Cannabis).
- b. Last Name: enter the business name (example: Are Us).
- c. **NOTE:** Please ensure this is the name of the business as registered with the Cannabis Control Division.
- d. Date of Birth: enter the birth date as 01/01/2000.
- e. I have a current card and want access to the sales and units history and my application: leave this box unchecked.
- f. Email: enter the email address that all staff will use when logging into the system.
- g. NOTE: This email cannot be associated with any other business or individual.
- h. Password: enter the password you wish to use.
- i. Password confirmation: re-enter the password you wish to use.
- 4. Once you have created the account, you will receive an email to verify the email address.
- 5. Complete the steps outlined in that email.

- 6. Send an email to the Medical Cannabis Program (MCP) (<u>Medical.Cannabis@doh.nm.gov</u>) with the following details:
 - a. The name of your business (this will be the same business name you used in step 3 above.)
 - b. Reciprocal Login has been created.

Medical Cannabis Program

Once you send the email to the Medical Cannabis Program (MCP), the program will:

- 1. Confirm the business is licensed.
- 2. Grant rights to the licensee to enable reciprocal registration.
- Send email notification to licensees informing them that the rights have been enabled so that they can login and complete a **Reciprocal Licensee Application** in the Online Patient Portal.
- 4. Once the **Reciprocal Licensee Application** is submitted, program staff will review and approve the application.
- 5. Send an email to the licensee letting them know that their **Reciprocal Licensee Application** is approved.

Reciprocal Participant Applications

These are the instructions for Licensee's to submit Reciprocal Participant Application.

Note: The Licensee drop-down menu is displayed to approved Licensees only. You must have an approved Reciprocal Licensee application and received your credentials (username and password) from the Medical Cannabis Program.

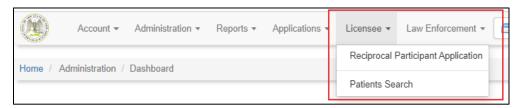
Verify Eligibility

- 1. Verify the Patient's:
 - Identification
 - Proof of enrollment
- 2. Verify that the state identification is from the <u>same</u> state as their proof of enrollment and is not expired.
- 3. Verify that the proof of enrollment is from a State or Government entity and is not expired.

NOTE: Letters from a medical provider or letter of recommendation are <u>not</u> accepted.

Patients Search

- 1. Access the following URL: http://mcp-patient-tracking.nmhealth.org/
- 2. Login using the credentials sent by the Medical Cannabis Program in step one above.
- 3. Select the **Licensee** drop-down menu, the select **Patients Search**.



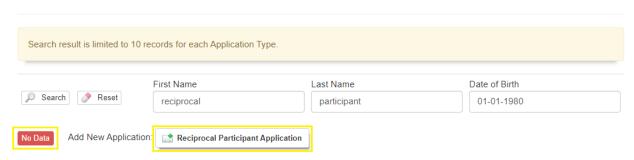
- 4. Enter the **First Name**, **Last Name** and **Date of Birth** for the out of state patient.
- 5. If the search results include the patients name, this person is already a registered Reciprocal Participant.

Patients Search



- 6. Proceed with a <u>medical</u> sale using the Patients **Barcode**.
- 7. If the search returns **No Data** this person is <u>not</u> currently registered as a Reciprocal Participant. You will need to create and submit a **Reciprocal Participant Application**.

Patients Search



Add New Application

1. Click the Reciprocal Participant Application button.



- 2. Complete the **Reciprocal Participant Application** by entering the required information:
 - LNPP Patient Information
 - LNPP Name
 - LNPP License #
 - Reciprocal Patient Information
 - First Name
 - Last Name
 - Date of Birth
 - Phone
 - Mailing Address
 - Address
 - Zip Code
 - State the Patient must not be a resident of New Mexico.
 - City
 - State Certified for Medical Cannabis
 - Upload a Driver's License or State Issued Identification identification must be from
 the same state, the District of Columbia, a territory or commonwealth of the United
 States, or a New Mexico Indian nation, tribe, or pueblo as my enrollment in a medical
 cannabis program.
 - Upload Medical Cannabis Card proof of authorization to participate in a medical cannabis program of another state, the District of Columbia, a territory or commonwealth of the United States, or a New Mexico Indian nation, tribe, or pueblo; this does not include letters from a medical provider or on-line third-party nongovernmental entities.
 - Date
 - **Signature** the application <u>must</u> be signed by the **Patient**, <u>not</u> an employee of the Licensee.
- 3. Click the Review button.
- 4. Read the attestation, then click the **Ok** button.

By submitting this application, you are certifying that you have reviewed all materials presented by the reciprocal participant and affirm the materials are in compliance with current requirements, including: the proof of authorization to participate in another medical cannabis program is valid and issued by a governmental entity; the government-issued photo ID is from the same legal jurisdiction as the proof authorization; the reciprocal participant is not a New Mexico resident; and, the registration was signed by the reciprocal participant or their legal caregiver. Failure to adhere to these requirements may result in disciplinary or legal actions against the submitting individual and/or organization.



- 5. Click the Submit button.
- 6. Click the Print button.



7. Proceed with a <u>medical</u> sale using the Patients **Barcode**.

Print Patient Information

The Print Patient Information function is also available from the Patient Search if results are returned.

1. Click the **Preview** button.

Patients Search

Search result is limited to 10 records for each Application Type. Date of Birth First Name Last Name Search Reset reciprocal participant 01-01-1980 Action Barcode First Name **Last Name** Date of Birth RPY3898W5J

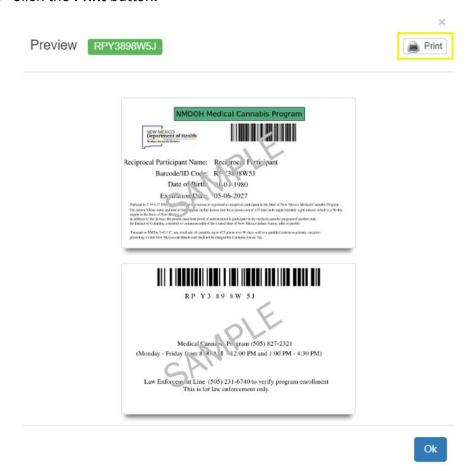
Reciprocal

01-01-1980

Participant

2. Click the Print button.

Preview



reciprocal_participant

Regulations - Reciprocity

The regulations related to Reciprocity 7.34.3.22 NMAC, can be found here:

https://www.srca.nm.gov/nmac-home/nmac-titles/title-7-health/chapter-34-medical-use-of-cannabis/

Additional Resources

Visit the Medical Cannabis Program website for additional resources related to Licensees and Reciprocal Participants.

https://www.nmhealth.org/about/mcp/svcs/pdb/