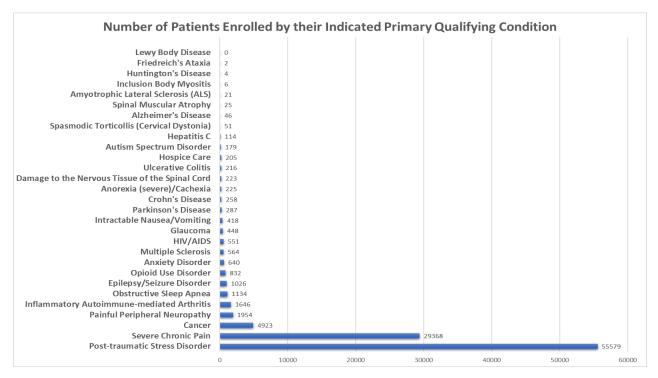


PATRICK M. ALLEN Cabinet Secretary

Medical Cannabis Program Patient Statistics May 2023 Active Number of Enrolled Patients: 100,921

Number of Patients Enrolled by their Indicated Primary Qualifying Condition

Alzheimer's Disease	46	Huntington's Disease	4
Amyotrophic Lateral Sclerosis (ALS)	21	Inclusion Body Myositis	6
Anorexia (severe)/Cachexia	225	Inflammatory Autoimmune-mediated Arthritis	1,646
Anxiety Disorder	640	Intractable Nausea/Vomiting	418
Autism Spectrum Disorder	179	Lewy Body Disease	0
Cancer	4,923	Multiple Sclerosis	564
Crohn's Disease	258	Obstructive Sleep Apnea	1,134
Damage to the Nervous Tissue of the Spinal Cord	223	Opioid Use Disorder	832
Epilepsy/Seizure Disorder	1,026	Painful Peripheral Neuropathy	1,954
Friedreich's Ataxia	2	Parkinson's Disease	287
Glaucoma	448	Post-traumatic Stress Disorder	55,579
HIV/AIDS	551	Severe Chronic Pain	29,368
Hepatitis C	114	Spasmodic Torticollis (Cervical Dystonia)	51
Hospice Care	205	Spinal Muscular Atrophy	25
		Ulcerative Colitis	216



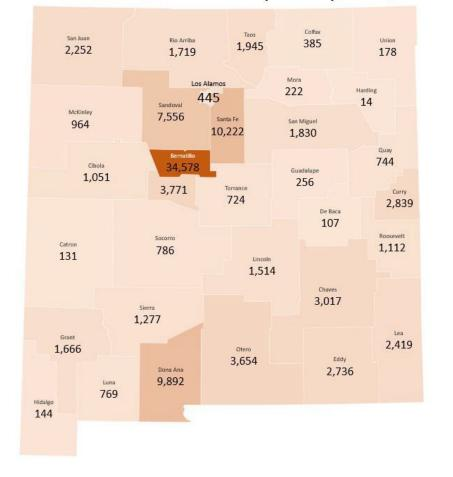
MEDICAL CANNABIS DIVISION

Physical Address: 1474 Rodeo RD Suite 200 Santa Fe, New Mexico • 87505 Mailing Address: P.O. Box 26110 • Santa Fe, New Mexico • 87502-6110 (505) 827-2321 • www.nmhealth.org

Active Enrollment by County*

Bernalillo	34,578	Lea	2,419	Cibola	1,051	Mora	222
Santa Fe	10,222	San Juan	2,252	McKinley	964	Union	178
Dona Ana	9,892	Taos	1,945	Socorro	786	Hidalgo	144
Sandoval	7,556	San Miguel	1,830	Luna	769	Catron	131
Valencia	3,771	Rio Arriba	1,719	Quay	744	De Baca	107
Otero	3,654	Grant	1,666	Torrance	724	Harding	14
						Out of	
Chaves	3,017	Lincoln	1,514	Los Alamos	445	State	1
Curry	2,839	Sierra	1,277	Colfax	385		
Eddy	2,736	Roosevelt	1,112	Guadalupe	256		

Active Enrollment by County*



Powered by Bing B GeoNames, Microsoft, TornTorn

*There were some out-of-state individuals enrolled in the program during a brief period in 2019-2020. The Table above includes these individuals, but the map does not. The statute has since changed, and out-of-state individuals who are legally enrolled in other governmental medical cannabis programs in the US can register and participate as reciprocal participants in New Mexico.

MEDICAL CANNABIS DIVISION Physical Address: 1474 Rodeo RD Suite 200 Santa Fe, New Mexico • 87505 Mailing Address: P.O. Box 26110 • Santa Fe, New Mexico • 87502-6110 (505) 827-2321 • FAX: (505) 476-3025 • www.nmhealth.org



Percentage of Patients Enrolled by County (compared to overall patient enrollment)

*This Map and the Table on the next page show population data by county and enrollment in the Medical Cannabis Program displayed by percentage.

Rowered by Bing Account, Taniform

E) Geoffan

Percentage of Patients Enrolled by County

(compared to overall patient enrollment)

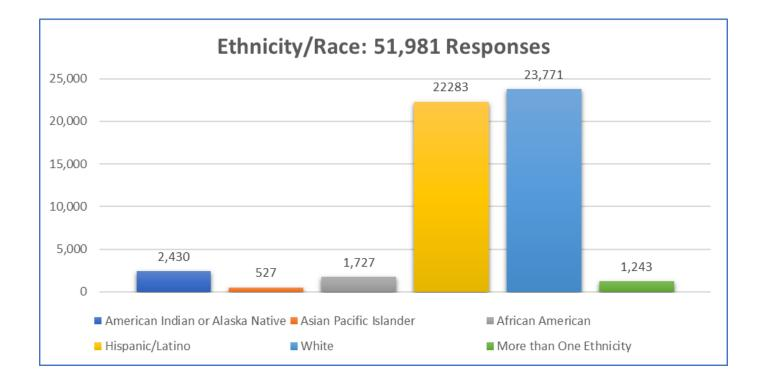
nty Overall	Population*	County Population To Total State Population (Percentage)	May 2023 MCP Enrollment by County	County MCP Enrollment to Total Enrollment (Percentage)	Difference County MCP Enrollment compared to County Population (Percentage)
nalillo	681,666		34578	34.26%	1.90%
on	3,623		131	0.13%	-0.04%
ves	64,711	3.07%	3017	2.99%	-0.08%
ola	26,354	1.25%	1051	1.04%	-0.21%
ax	11,927	0.57%	385	0.38%	-0.18%
ry	48,793	2.32%	2839	2.81%	0.50%
Baca	1,673		107	0.11%	0.03%
a Ana	221,262	10.50%	9892	9.80%	-0.70%
y	58,418	2.77%	2736	2.71%	-0.06%
nt	27,007	1.28%	1666	1.65%	0.37%
dalupe	4,275		256	0.25%	0.05%
ding	638		14	0.01%	-0.02%
algo	4,106	0.19%	144	0.14%	-0.05%
	71,830		2419		-1.01%
oln	19,939	0.95%	1514	1.50%	0.55%
Alamos	19,462	0.92%	445	0.44%	-0.48%
а	23,905	1.13%	769	0.76%	-0.37%
(inley	70,824		964	0.96%	-2.41%
a	4,478		222		0.01%
ro	67,967	3.23%	3654	3.62%	0.39%
iy .	8,197	0.39%	744	0.74%	0.35%
Arriba	38,521	1.83%	1719	1.70%	-0.13%
sevelt	18,350	0.87%	1112	1.10%	0.23%
Juan	123,312	5.85%	2252	2.23%	-3.62%
Miguel	27,144	1.29%	1830	1.81%	0.52%
doval	148,904		7556	7.49%	0.42%
ta Fe	151,946	7.21%	10222	10.13%	2.92%
ra	10,867	0.52%	1277	1.27%	0.75%
orro	16,541	0.79%	786	0.78%	-0.01%
s	32,593	1.55%	1945	1.93%	0.38%
ance	15,486		724		-0.02%
on	4,026		178	0.18%	-0.01%
encia	77,574		3771	3.74%	0.05%
of state N/A		N/A		0.00%	
ls	2,106,319	100.00%	100.919	100.00%	N/A
als m the HSD Databool Data Book Source:	U.S. Census Bureau, Pop	100.00% ww.hsd.state.nm.us/2022-data-book/ uuluation Estimates Progra (PEP), Vintage, 202	100,919). arch/evaluation-estimates/2020- evaluation-estim	100.00%	N/A

Demographics

The Medical Cannabis Program collects demographics from questions on the patient enrollment form. These demographic questions are optional. Each Chart/Graph will show the total number of people who participated and responded to the specific demographic question.

Ethnicity

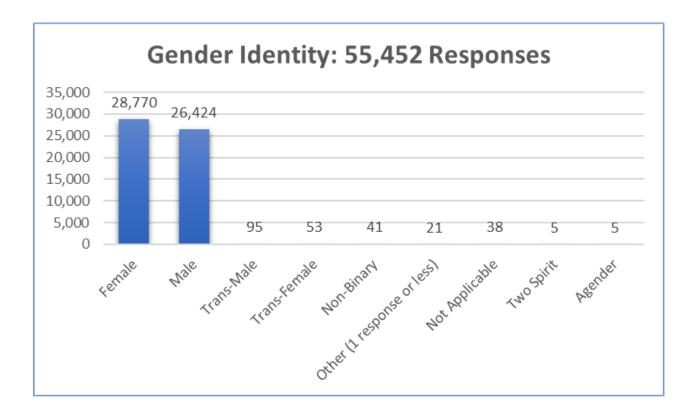
Ethnicity	
American Indian or Alaska Native	2,430
Asian Pacific Islander	527
African American	1,727
Hispanic/Latino	22283
White	23,771
More than One Ethnicity	1,243
Total	51,981



Gender Identity

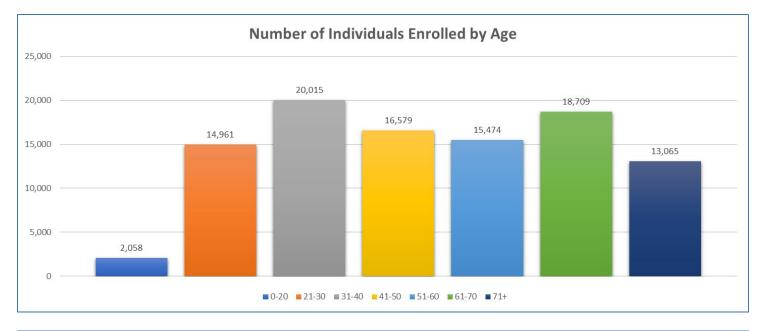
Gender Identity	
Female	28,770
Male	26,424
Trans-Male	95
Trans-Female	53
Non-Binary	41
Other (1 response or less)	21
Not Applicable	38
Two Spirit	5
Total	55,452

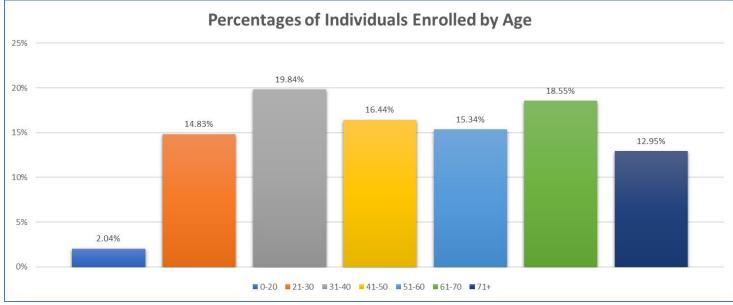
Note: The collection of the data for Gender Identity has changed over the course of several years. The specific questions used to gather this data have changed on the enrollment forms and is optional. This has resulted in data being collected in several different ways and may not always fully represent the current gender identification demographics. The current, two-part question about gender identity will help to improve this representation and meets the updated collection practices for gender identity.



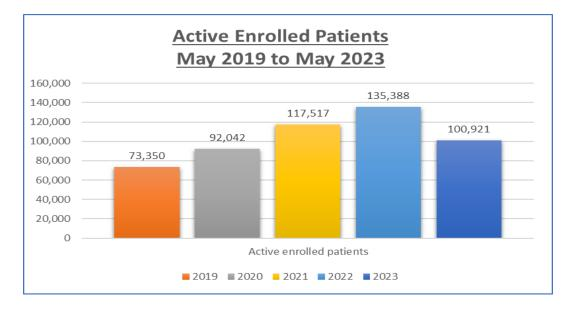
Age Ranges

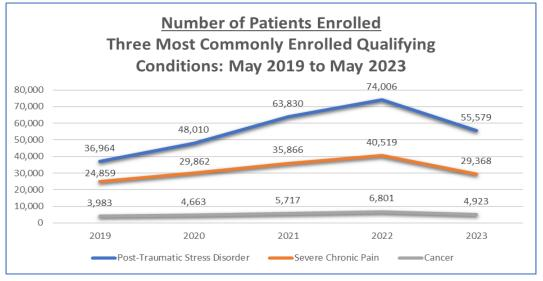
Age:	Number of Individuals Enrolled	Percentage of Individuals Enrolled
0-20	2,058	2.04%
21-30	14,961	14.83%
31-40	20,015	19.84%
41-50	16,579	16.44%
51-60	15,474	15.34%
61-70	18,709	18.55%
71+	13,065	12.95%
Total:	100,861	

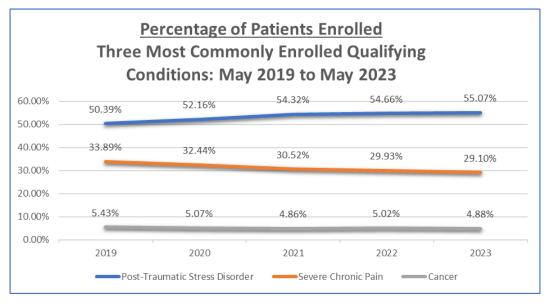




Five-Year Enrollment Trends

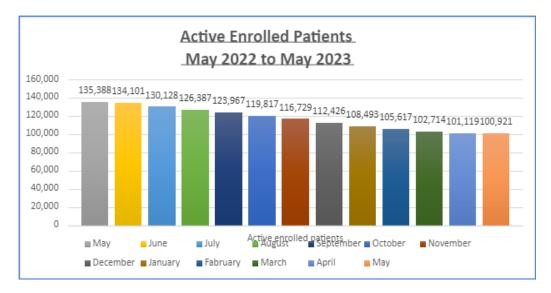


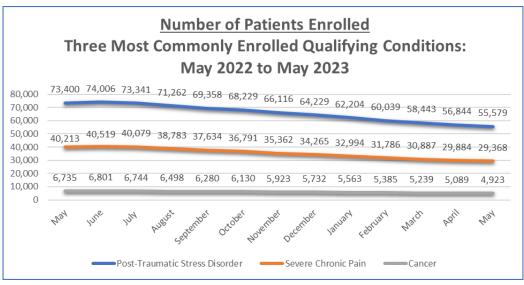




All data is as of June 01, 2023, except for Demographics and Age Ranges which are as of June 01, 2023

Monthly Enrollment Trends





Percentage of Patients Enrolled Three Most Commonly Enrolled Qualifying Conditions: May 2022 to May 2023

