

New Mexico Department of Health 2024 Weekly Infectious Disease Report Week 6 February 4, 2024 - February 10, 2024

This report is prepared by the Epidemiology and Response Division (ERD) Infectious Disease Epidemiology Bureau (IDEB) for notifiable infectious diseases reported through the New Mexico Electronic Disease Surveillance Systems (NM-EDSS). NM-EDSS is a web-based system used by public health staff throughout the state to track investigations of suspected, probable and confirmed cases of notifiable infectious diseases. Data for the current year are provisional and subject to change upon the completion of ongoing disease investigations. Data for prior years are also subject to minor revisions due to corrections or identification of historical cases. Questions regarding the content of this report should be referred to the IDEB Surveillance Team at 505-827-0006.

Sexually Transmitted Diseases, Tuberculosis and HIV/AIDS data are currently reported through other systems. For information on these diseases, contact the responsible programs directly: Sexually Transmitted Diseases, 505-476-3636, Tuberculosis, 505-827-2471, HIV/AIDS, 505-476-3515.

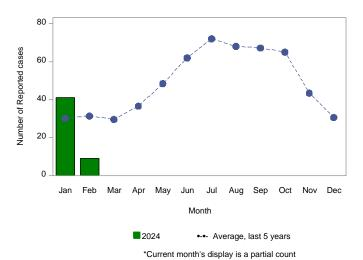
Monthly Trends for Selected Notifiable Infectious Diseases As of February 10, 2024

Includes probable and confirmed cases only.

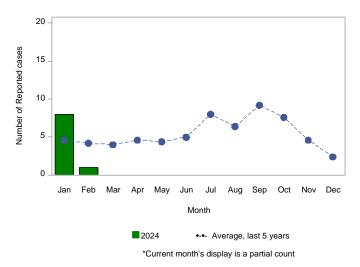
Data for the current year are provisional and may change significantly upon the completion of ongoing investigations.

Data for prior years are also subject to minor revisions due to corrections or identification of historical cases.

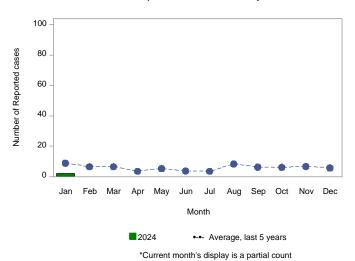
Number of Reported Cases of Campylobacteriosis by Month



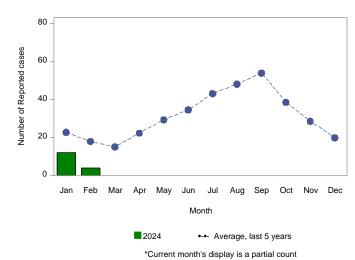
Number of Reported Cases of Giardiasis by Month



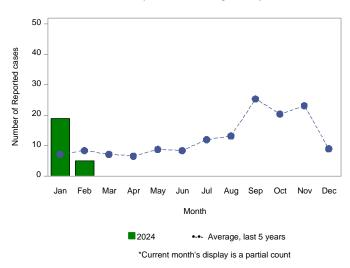
Number of Reported Cases of Pertussis by Month



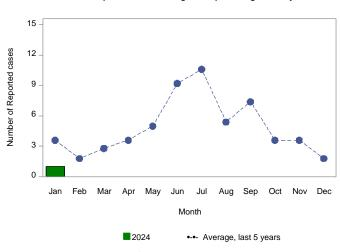
Number of Reported Cases of Salmonellosis by Month



Number of Reported Cases of Shigellosis by Month



Number of Reported Cases of Shiga toxin-producing E. coli by Month



Summary of Notifiable Infectious Diseases Reported to the New Mexico Electronic Disease Surveillance System (NM-EDSS) As of February 10, 2024

Includes probable and confirmed cases only.

Data for the current year are provisional and may change significantly upon the completion of ongoing investigations.

Data for prior years are also subject to minor revisions due to corrections or identification of historical cases.

Condition	This week	5-year weekly average	Week diff	Last 4 weeks	5-year 4-week average	Last 4 weeks diff	YTD 2024	5-year YTD average	YTD diff	Total 2023	Total 2022
2019 Corona Virus	1067	3245	-2178	3411	21288	-17877	5462	36815	-31353	56896	302904
Acute flaccid myelitis	0	0	0	0	0	0	0	0	0	0	0
Amebiasis	0	0	0	0	0	0	0	0	0	0	0
Anaplasma phagocytophilum	0	0	0	0	0	0	0	0	0	1	0
Botulism, foodborne	0	0	0	0	0	0	0	0	0	0	0
Botulism, infant	0	0	0	0	0	0	0	0	0	1	2
Botulism, wound	0	0	0	0	0	0	0	0	0	1	1
Brucellosis	0	0	0	0	0	0	0	0	0	1	1
Campylobacteriosis	4	7	-3	37	27	10	50	41	9	537	592
Chikungunya Virus	0	0	0	0	0	0	0	0	0	0	0
Chikungunya non-neuroinvasive disease	0	0	0	0	0	0	0	0	0	0	2
Cholera	0	0	0	0	0	0	0	0	0	1	0
Colorado Tick Fever	0	0	0	0	0	0	0	0	0	0	0
Cryptosporidiosis	0	1	-1	0	3	-3	2	5	-3	71	83
Cyclosporiasis	0	0	0	0	0	0	0	0	0	8	7
Cysticercosis (Taenia solium)	0	0	0	0	0	0	0	0	0	2	4
Dengue Fever	0	0	0	0	0	0	1	0	1	3	3
Ehrlichiosis, chaffeensis	0	0	0	0	0	0	0	0	0	0	0
Giardiasis	0	1	-1	5	4	1	9	6	3	90	66
Group A Streptococcus, invasive	14	9	5	55	37	18	80	56	24	485	516
Group B Streptococcus, invasive	7	5	2	32	18	14	42	28	14	251	247
Haemophilus influenzae, invasive	0	1	-1	4	4	0	4	7	-3	48	41
Hansen disease (Leprosy)	0	0	0	0	0	0	0	0	0	0	0
Hantavirus pulmonary syndrome	0	0	0	0	0	0	0	0	0	7	3
Hemolytic uremic synd,postdiarrheal	0	0	0	0	0	0	0	0	0	2	0
Hepatitis A, acute	0	1	-1	0	4	-4	2	6	-4	8	7
Hepatitis B Viral Infection, Perinatal	0	0	0	0	0	0	0	0	0	1	0
Hepatitis B virus infection, Chronic	5	3	2	11	11	0	12	19	-7	112	170
Hepatitis B, acute	2	0	2	7	0	7	9	0	9	7	4
Hepatitis C Virus Infection, chronic or resolved*	63	53	10	215	226	-11	280	331	-51	2333	2650
Hepatitis C, acute	0	0	0	0	1	-1	0	1	-1	5	21
Hepatitis Delta co- or super-infection, acute	0	0	0	0	0	0	0	0	0	0	0
Hepatitis E, acute	0	0	0	0	0	0	0	0	0	1	2
Influenza-associated Pediatric Mortality	0	0	0	0	0	0	0	1	-1	3	1
Legionellosis	0	0	0	3	1	2	5	2	3	34	32
Listeriosis	0	0	0	0	0	0	0	0	0	5	2

^{*}Data are affected by significant reporting delays

Summary of Notifiable Infectious Diseases Reported to the New Mexico Electronic Disease Surveillance System (NM-EDSS) As of February 10, 2024

Includes probable and confirmed cases only.

Data for the current year are provisional and may change significantly upon the completion of ongoing investigations.

Data for prior years are also subject to minor revisions due to corrections or identification of historical cases.

Lyme disease Malaria Measles (Rubeola) Monkeypox Multisystem Inflammatory Syndrome assoc COVID19 Mumps Necrotizing Fasciitis	0	0		weeks	average	weeks diff	YTD 2024	YTD average	YTD diff	Total 2023	Total 2022
Measles (Rubeola) Monkeypox Multisystem Inflammatory Syndrome assoc COVID19 Mumps Necrotizing Fasciitis	0	l .	0	0	0	0	0	0	0	10	3
Monkeypox Multisystem Inflammatory Syndrome assoc COVID19 Mumps Necrotizing Fasciitis		0	0	0	0	0	0	0	0	2	3
Multisystem Inflammatory Syndrome assoc COVID19 Mumps Necrotizing Fasciitis	0	0	0	0	0	0	0	0	0	0	0
Mumps Necrotizing Fasciitis	0	0	0	0	0	0	0	0	0	0	57
Necrotizing Fasciitis	0	0	0	0	0	0	0	0	0	0	0
	0	0	0	0	0	0	0	0	0	0	2
	0	0	0	0	0	0	0	1	-1	1	7
Neisseria meningitidis, invasive (Mening. disease)	0	0	0	0	0	0	1	0	1	0	0
Noroviruses	0	0	0	0	0	0	0	0	0	1	0
Pertussis	0	1	-1	0	7	-7	2	13	-11	40	47
Plague	0	0	0	0	0	0	0	0	0	0	0
Q fever	0	0	0	0	0	0	0	0	0	1	1
Rabies, animal	0	0	0	0	1	-1	0	1	-1	16	11
Relapsing Fever (tick-borne)	0	0	0	0	0	0	0	0	0	0	0
Rubella	0	0	0	0	0	0	0	0	0	0	0
Salmonellosis	4	5	-1	9	20	-11	16	31	-15	350	470
Shiga toxin-producing Escherichia coli (STEC)	0	0	0	1	3	-2	1	5	-4	61	53
Shigellosis	2	2	0	15	7	8	23	10	13	189	253
Spotted Fever Rickettsiosis	0	0	0	0	0	0	0	0	0	3	0
Strep pneumoniae, invasive	7	8	-1	46	33	13	83	55	28	406	420
Streptococcal toxic-shock syndrome	0	0	0	0	0	0	0	0	0	0	0
Tetanus	0	0	0	0	0	0	0	0	0	0	0
Toxic-shock syndrome,staphylococcal	0	0	0	0	0	0	0	0	0	0	0
Tularemia, Human	0	0	0	0	0	0	0	0	0	0	0
Typhoid Fever (S. enteritica typhi)	0	0	0	0	0	0	0	0	0	4	3
Typhoid fever (Salmonella typhi) - 2018 and prior	0	0	0	0	0	0	0	0	0	0	0
Varicella (Chickenpox)	0	1	-1	1	3	-2	3	4	-1	44	39
Vibriosis	0	0	0	0	0	0	0	0	0	1	5
West Nile virus neuroinvasive disease	0	0	0	0	0	0	0	0	0	54	8
West Nile virus non-neuroinvasive disease	0	0	0	0	0	0	0	0	0	26	3
Yersiniosis (non pestis)	0	0	0	2	0	2	2	0	2	16	8
Zika virus disease, non-congenital	0	0	0	0	0	0	0	0	0	0	0