

A. Jackson Class Member Demographics – Metro4 Region

At the time the sample was selected for the Metro4 Review, there were 148 Active Jackson Class Members in the Metro Region. Seventeen individuals were chosen to be part of the Metro4 review sample.

Chart #1: Active Class Member Demographics in the Metro4 Review

Age	
30-39	3
40-49	28
50-59	55
60-69	46
70-79	14
80+	2
Average Age:	58

Ethnicity	
Hispanic	68
Caucasian	56
Native American	16
Black	8

Gender	
Male	90
Female	59

Day Service Type	
Adult Habilitation (AH)	114
Adult Hab/Supp Empl (SE)	17
Adult Hab/Community Access (CA)	7
Community Access	2
Supported Employment	3
None	2
Mi Via	3

Residential Service Type	
Supported Living	113
Family Living	32
Mi Via	3

Chart #2: Agencies Serving Class Members in the Metro4 Review:

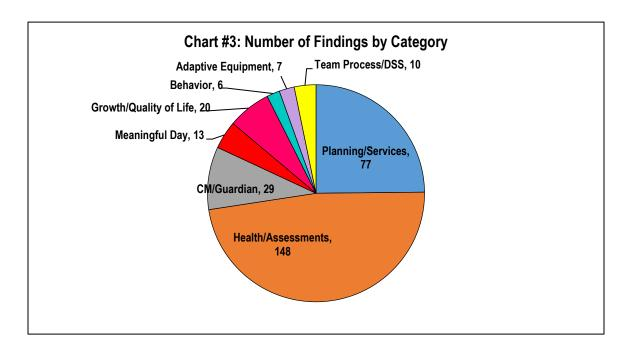
Case	A New Vision (14)	A Step Above (25)	Amigo (11)	Carino (22)	NMQCM (12)	Peak (15)	Unidas (40)
Management	Unique Opportunities (6)						Mi Via (3)
Residential	A Better Way (1)	Abilities First (1)	Adelante (33)	ADID Care (1)	Advantage Communications (1)	Alegria (2)	Alianza (1)
	Alta Mira (1)	Arca (14)	At Home Advocacy (4)	Bright Horizons (9)	Community Options (1)	Cornucopia (2)	Dungarvin (9)

2018 Metro4 Region IQR Data Page 1 | 50

	Expressions of Life (6)	Expressions Unlimited (1)	La Vida Felicidad (1)	Life Mission (1)	LLCP (31)	Mandy's Farm (1)	MaxCare (2)
	Onyx (2)	Optihealth (5)	Su Vida (2)	The New Beginnings (11)	TLC (2)		Mi Via (3)
Day *Note some	A Better Way (3)	Active Solutions (3)	Adelante (49)	ADID Care (1)	Advantage Communications (1)	Advocacy Partners (1)	Alianza (2)
JCMs have more than one Day provider	Arca (2)	Bright Horizons (5)	CFC (8)	Community Options (1)	Cornucopia (3)	Dungarvin (6)	Expressions Unlimited (2)
	La Vida (1)	LifeRoots (5)	LLCP (31)	Mandy's Farm (3)	MaxCare (2)	NONE (3)	Onyx (2)
	OptiHealth (3)	Share Your Care (6)	Su Vida (2)	The New Beginnings (6)			Mi Via (3)

B. Most Frequently Identified Findings by Category

The Metro4 Region had a total of 310 Findings and Recommendations. The table below shows what categories they fall into.



2018 Metro4 Region IQR Data Page 2 | 50

C. Most Frequently Identified Findings by Category

IQR Findings include the identification of good and exemplary as well as deficient practice. Findings are developed by the reviewer, reviewed by a Case Judge, the Community Monitor, Regional Office and State DDSD and DHI Staff, the individual and his/her Team before they become final. The expectation is that the identified issue will be resolved not only for the individual but, if applicable, for everyone in that agency, and resolved in a way that is sustainable so that the identified issue remains "fixed".

Of the 310 Findings and Recommendations in the Metro4 Review, there were 64 Recommendations that were identified as repeated within the last ten years. The category where the repeats are most frequent is in the area of Planning and Services, followed by Health/Assessments and Case Management/Guardianship.

	Chart #4: Repeat Findings by Area and Residential Provider									
Area	At Home Advocacy	Bright Horizons	Dungarvin	Expressions of Life	LLCP	Mi Via	OptiHealth	The New Beginnings	TLC	Total
Adaptive Equipment /										0
Augmentative Comm										
Behavior										0
Case Manager/ Guardian	1	2	1	1			1		1	7
Expectations of Growth/								1		1
Quality of Life										
Health/Assessments			2	3	15	2	1	3	1	27
Meaningful Day			1		3		1	1		6
Planning and Services	2		2	5	7		3	2	2	23
Team Process/DSS										0
TOTAL	3	2	6	9	25	2	6	7	4	64

Chart #5: Repeat Findings by Area and Case Management Agency								
Area	A Step Above	Carino	Mi Via	NMQCM	Peak	Unidas	Unique Opportunities	Total
Adaptive Equipment / Augmentative Communication								0
Behavior								0
Case Manager/ Guardian				1	2	4		7
Expectations of Growth/Quality of Life						1		1
Health/Assessments	3	2	2		2	17	1	27
Meaningful Day		1		1	1	2	1	6
Planning and Services	3	2		3	5	8	2	23
Team Process/DSS								

2018 Metro4 Region IQR Data Page 3 | 50

TOTAL	6	5	2	5	10	32	4	64

D. Immediate and Special Findings

There were seventeen (17) Class Members reviewed in the Metro4 Region as part of the 2018 IQR. Ten (10) individuals (59% of the total sample) were found to have immediate and/or special findings. Four individuals (24% of the sample) were found to have Immediate Needs. Two of these four also had Special Findings. Six <u>additional</u> individuals (35% of the sample) were found to have Special Needs (there were a total of eight individuals with Special Needs). There were a total of ten (10) Immediate findings and thirteen (13) Special findings. Details of the issues of these findings are available in the table below.

Class Members identified as "needing immediate attention" are persons for whom urgent health, safety, environment and/or abuse/neglect/exploitation issues were identified which the team is not successfully and actively in the process of addressing in a timely fashion.

Class Members identified as "needing special attention" are individuals for whom issues have been identified that, if not addressed, are likely to become an urgent health and safety concern.

Chart #6: Immediate/Special Identified Individual Issues – 2018 IQR Metro4

DETAILS REGARDING THE SPECIFIC FINDINGS HAVE BEEN REMOVED FOR POSTING ON THE COMMUNITY MONITOR WEBSITE

Reg	CM	Res	Day	Immd	Spec	IR	
Health Oversight Issues							
M4	Peak	Optihealth	Opihealth	Х			
M4	Unidas	Dungarvin	Dungarvin	Х			
M4	Unidas	Expressions of Life	Share Your Care	X			
M4	Unidas	Expressions of Life	Share Your Care	X			
M4	Unidas	Expressions of Life	Share Your Care	Х			
M4	Unidas	Expressions of Life	LLCP		Х		

2018 Metro4 Region IQR Data Page 4 | 50

Reg	CM	Res	Day	Immd	Spec	IR
M4	Carino	LLCP	LLCP		Х	
M4	Unidas	LLCP	LLCP		Х	
M4	Unique	LLCP	LLCP	Х		
	Орр.			,		
M4	Unique Opp.	LLCP	LLCP		Χ	
M4	Unidas	LLCP	LLCP		Х	
M4	Unidas	LLCP	LLCP		Х	
Medica	tion/Side Ef	fects				
M4	NMQCM	The New	The New	Х		
		Beginnings	Beginnings			
M4	NMQCM	The New Beginnings	The New Beginnings		Х	
M4	Unidas	Expressions of Life	Share Your Care	Х		
M4	Unidas	LLCP	LLCP		Х	
Not foll	owing order	rs/recommenda	tions			
M4	Unidas	Expressions of Life	Share Your Care	Х		
M4	Unique Opp.	LLCP	LLCP		Х	
Sympto		not being follow	ed up			
M4	Unidas	Dungarvin	Dungarvin		Х	
Aspirat	ion/CARMP	Issues				

2018 Metro4 Region IQR Data Page 5 | 50

Reg	CM	Res	Day	Immd	Spec	IR
M4	Carino	LLCP	LLCP		Χ	
Cooo M	lan a gamant	lagues				
	lanagement			,		
M4	Unidas	LLCP	LLCP		Χ	
Other						
M4	Peak	Optihealth	Opihealth	Χ		
M4	Unidas	Expressions	LLCP		Х	
		of Life				

2018 Metro4 Region IQR Data Page 6 | 50

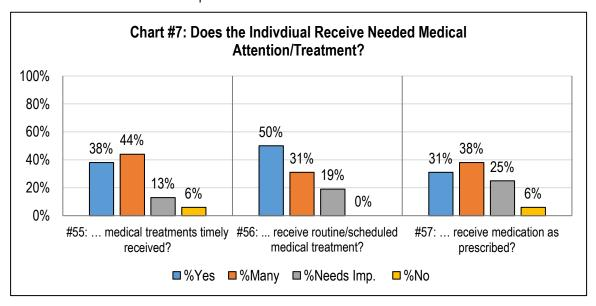
E. Health, Assessments and Overall Wellness

There is a series of scored questions in the IQR protocol that specifically relate to the medical attention received by the class members. The charts which follow detail the findings based on related questions which are summarized first.

Question #55: Are all of the individual's needed medical treatments timely received?

Question #56: Does the individual receive routine/scheduled medical treatment?

Question #57: Does the individual receive medication as prescribed?



Ensuring individuals have the medical treatment they require includes scheduling and obtaining needed assessments, and using the information from those assessments to influence treatment and inform future planning. The IQR also evaluates the assessments needed by the individual and obtained by the teams as summarized below.

Question #63: Did the team consider what assessment the person needs and would be relevant to the Team's planning efforts?

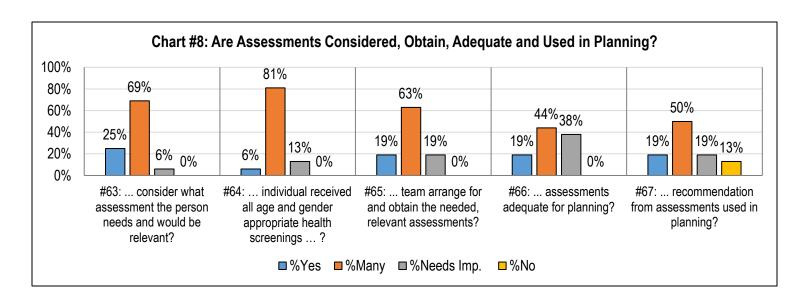
Question #64: Has the individual received all age and gender appropriate health screenings, in accordance with national best practice and/or as recommended by his/her PCP or other health care professionals?

Question #65: Did the team arrange for and obtain the needed, relevant assessments?

Question #66: Are the assessments adequate for planning?

Question #67: Were the recommendation from assessments used in planning?

2018 Metro4 Region IQR Data Page 7 | 50



Beyond the protocol questions, a letter of Findings and Recommendations is issued for each class member. This letter is developed by the reviewer, reviewed by the Case Judge, Community Monitor, Regional and State DDSD and DHI staff, the individual and his/her team prior to becoming final. The table below summarizes some of the issues which were identified. It is important to note that the indications are <u>number of issues found</u>; not the number of findings. For example, if one individual was found to have a Medication Administration Record (MAR) which called for the administration of a medication for which a doctors order was not found AND was also found to have been given a medication twice a day when the doctor's order called for one time a day, that might be ONE finding regarding medication but TWO different issues.

Chart #9: Type of Issues identified by Residential Agency

Area	At Home	Bright	Dungarvin	Expressions	LLCP	Mi Via	Optihealth (1)	The New	TLC	Total
	Advocacy (1)	Horizons (1)	(1)	of Life (2)	(7)	(1)		Beginnings (2)	(1)	
Specialty Consult not completed (e.g.,					5		2			7
TEASC, Special needs Clinic)										
Annual H&P not completed								1		1
AIMS/other TD screen not done			1		1	1		1		4
Dental: Assessment missing/needed					1			1		2
Dental/oral hygiene poor/undetermined							1			1
MERPs/HCPs Not found/not			6	7	16		9	4	5	47
specific/incorrect										į
MAAT incorrect/inconsistent		1			7			1		9
MAR/Medication/Dr. Order do not match			2	2	5		7	3		19
MAR Charting errors					13					13

2018 Metro4 Region IQR Data Page 8 | 50

Area	At Home Advocacy (1)	Bright Horizons (1)	Dungarvin (1)	Expressions of Life (2)	LLCP (7)	Mi Via (1)	Optihealth (1)	The New Beginnings (2)	TLC (1)	Total
Medication on MAR not found in home				5						5
Meds not administered/given as required				12					10	22
Med delivery instructions unclear				2	4			2		8
eChat incorrect/incomplete (# of	1	1	9	41	30		7	5	1	95
inaccuracies)										į
HepB/C vaccine not done	1	1	2	2	4	1				11
(healthfinder.gov)										ĺ
Shingles vaccine not done			1	2	1	1	2			7
(healthfinder.gov)										<u>i</u>
Pneumonia vaccine not done						1				1
(healthfinder.gov)										<u>i</u>
Colon cancer screen not done					4					4
(healthfinder.gov)										<u>i</u>
TDap not completed as recommended					2	1				3
(healthfinder)										
HIV Testing not completed	1	1	1	1	2	1	1			8
(healthfinder.gov)										
Flu vaccine not done (healthfinder.gov)				1						1
Dexa/Bone Density not done				1	1			1		3
(healthfinder.gov)										1
Mammogram/Pap not done				1			2			3
(healthfinder.gov)										<u> </u>
ARST contains inaccurate info		1			4			2		7
CARMP inaccurate/incomplete/not	1				4					5
current										L
Inconsistency between	1	3	3	1	2	1				11
HCP/CARMP/MERP/eChat/MAR/Plans					_					
X-Ray, MRI, Ultrasound, other follow up					2	1		3		6
exam not complete as recommended										
Totals	5	8	25	78	108	8	31	24	16	303

For health care coordination, oversight and monitoring, I/DD services rely heavily on nurses, primary care physicians and referrals to needed specialists. Nurses and the supports they can provide are essential for the protection and healthy living of class members. Relevant scored protocol questions related directly to nursing include:

Question #54: Was the eChat updated timely?

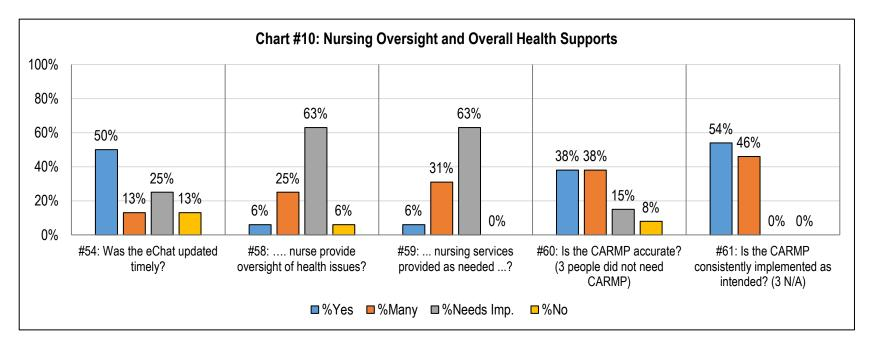
2018 Metro4 Region IQR Data Page 9 | 50

Question #58: Does my nurse provide oversight of health issues (i.e. weight records, vitals, lab reports, PRN medication use, seizure records) in order to ensure accuracy, identify and respond to new issues?

Question #59: Are nursing services provided as needed by the individual?

Question #60: Is the CARMP accurate?

Question #61: Is the CARMP consistently implemented as intended?



Oversight provided by nurses is a critical safeguard for Jackson Class Members, direct support professionals and their supervisors. The table below provides specific details, by Residential provider, of nursing related issues identified during the 2018 IQR. Again, this represents the <u>number of issues found</u>; not the number of findings.

Chart #11: Type of Nursing Related Issues Identified by Residential Provider

Area	At Home	Bright	Dungarvin	Expressions	LLCP	Mi Via (1)	Optihealth	The New	TLC (1)	Total
	Advocacy	Horizons (1)	(1)	of Life (2)	(7)		(1)	Beginnings		
	(1)							(2)		
Nursing Annual/Quarterly/Monthly report				5	31		1	4	1	42
not timely completed										
Nursing not providing info to team/PCP					1		2	2	1	6
as needed										

2018 Metro4 Region IQR Data Page 10 | 50

Area	At Home Advocacy (1)	Bright Horizons (1)	Dungarvin (1)	Expressions of Life (2)	LLCP (7)	Mi Via (1)	Optihealth (1)	The New Beginnings (2)	TLC (1)	Total
Nurse report not accurate/missing information					16		4	1	5	26
Nurse not Monitoring as required		1	1	5	15		11	2	3	38
Nurse not aware of/familiar with diagnoses				3						3
Totals	0	1	1	13	63	0	18	9	10	115

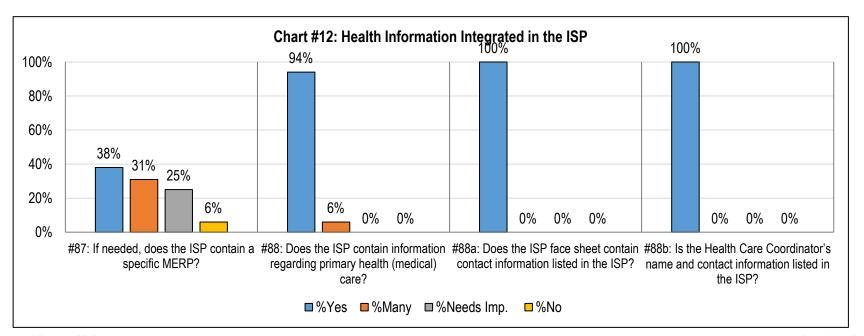
In addition to the issues and questions noted above, the individual's nurse is responsible, with the assistance of the rest of the Team, to assure that the documents presented and created for planning, such as the ISP, are accurate and thorough and contain the needed plans and health information required. The protocol questions related to ensuring this is done include:

Question #87: If needed, does the ISP contain a specific MERP?

Question #88: Does the ISP contain information regarding primary health (medical) care?

Question #88a: Does the ISP face sheet contain contact information listed in the ISP?

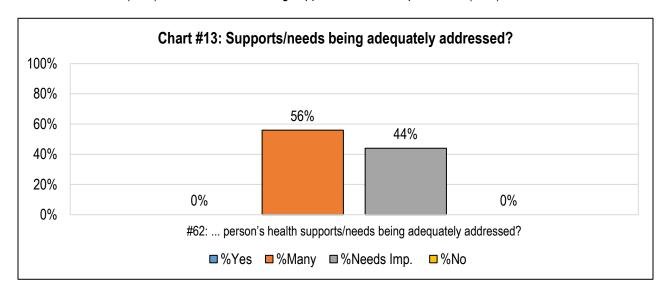
Question #88b: Is the Health Care Coordinator's name and contact information listed in the ISP?



2018 Metro4 Region IQR Data Page 11 | 50

There are many components to ensuring the health and safety of individuals with I/DD. These components vary and are unique to each individual. While the scored protocol questions cannot encompass each and every issue, it does allow for a general score that measures the adequacy of response to the individual's overall health needs. That question is #62: Are the person's health supports/needs being adequately addressed?

As noted in the chart below, for the 16 people scored in the Metro4 review, no individual had their health supports/needs adequately addressed (0% Yes). There were nine people who had many of their needs addressed (56%) and seven are receiving supports that need improvement (44%).



As noted, beyond the scored protocol questions, the Findings Letters issued for each class member in a review provides person-specific detail about the issues which impact the answer to protocol question #62. This includes the adequacy and incorporation of needed care plans (CARMP, MERP, HCPs) into the Team's planning process, and other areas to ensure the health and safety of the individual being reviewed. Again, it is important to note that the indications are <u>number of issues found</u>; not the number of findings in the Findings letters. For example, if one individual had a finding that noted four different inconsistencies in that person's MERP, that would be counted as a "4", for the number of issues, not just a "1" for the individual to whom the findings apply.

Chart #14: Issues Found Which Affect the Adequacy of Health Care Provision, by Provider

Area	At Home		0	Expressions	LLCP (7)	Mi Via (1)	Optihealth	The New	TLC (1)	Total
	,	Horizons (1)	(1)	of Life (2)			(1)	Beginnings		
	(1)							(2)		
Weight not tracked/inconsistent				5	10			2		17

2018 Metro4 Region IQR Data Page 12 | 50

Area		Bright Horizons (1)	Dungarvin (1)	Expressions of Life (2)	LLCP (7)	Mi Via (1)	Optihealth (1)	The New Beginnings	TLC (1)	Total
Developed and a second second second second second	(1)		0		2		4	(2)		
Bowel/bladder/fluid tracking not consistent			2		3		4			9
/not done				1						
Vitals tracking not consistent/incomplete			1	1	2			1		5
Glucose tracking inconsistent					1		1			2
Nutrition not provided timely/not adequate		1		5	5			1		12
PT Evaluation does not identify				1 1	9				1	11
baseline/progress										
PT Report (Annual/Semi)		1		1						2
inaccurate/inadequate										
PT Report (Annual/Semi) not available/not								1		1
provided										
OT Report (Annual/Semi)			1		1					2
inaccurate/inadequate										
OT Evaluation does not identify			1		1		1		1	4
baseline/progress										
SLP Evaluation/Report does not identify					4				1	5
baseline/progress										
SLP Report (Annual/Semi)		2		1	4					7
inaccurate/inadequate										
Behavior Eval does not identify				1	2					3
baseline/progress										
Behavior Eval not provided for review/missing								1		1
BSC Report (Annual/Semi) missing/not					8					8
provided					-					-
PBSP inaccurate/inadequate				1						1
Total # of Issues	0	4	5	16	50	0	6	6	3	90

F. Adequacy of Planning, Adequacy of Services, Individual Service Plan

Before a plan can be implemented, it must first be created. The ISPs that provide details regarding the individuals' visions and outcomes are supposed to be developed by an Interdisciplinary Team that includes the Individual and those who know and provide supports to that person. This includes the Case Manager, Guardian, the Direct Support Staff, Therapists, Nurse, and any additional persons who are needed to ensure the implementation of the Plan. The 2018 IQR protocol specifically probes many of the aspects of the planning process, including detail of who participates in plan creation. The chart below details the answers to related questions in the 2018 review.

Question #70: Was the ISP developed by an appropriately constituted Interdisciplinary Team (IDT)?

Question #71: For any team members not physically present at the IDT meeting, is there evidence of their participation in the development of the ISP?

2018 Metro4 Region IQR Data Page 13 | 50

Question #35: Did the [day/employment] direct service staff have input into the person's ISP?

Question #43: Did the [residential] staff have input into the person's ISP?

Question #100: Was the person provided the assistance and support needed to participate meaningfully in the planning process?

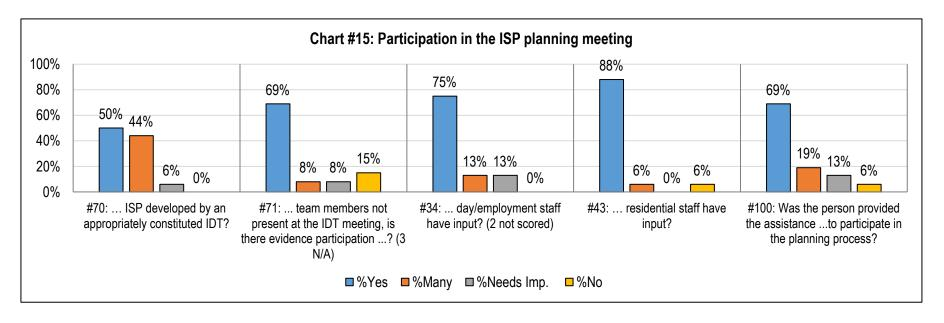


Chart #16: ISP Development Participation, by Provider

			Question		
Res. Agency (# in sample)	#70	#71	#34	#43	#100
At Home Advocacy (1)	0% Yes 100% Many (1)	0% Yes 100% No (1)	0% Yes 100% Needs Impv (1)	100% Yes (1)	100% Yes (1)
Bright Horizons (1)	100% Yes (1)	(1 N/A)	100% Yes (1)	100% Yes (1)	0% Yes 100% Many (1)
Dungarvin (1)	0% Yes 100% Many (1)	0% Yes 100% Many (1)	0% Yes 100% Many (1)	100% Yes (1)	0% Yes 100% Needs Impv (1)
Expressions of Life (2)	50% Yes (1) 50% Many (1)	100% Yes (3)	100% Yes (3)	100% Yes (3)	50% Yes (1) 50% Many (1)
LLCP (7)	71% Yes (5) 29% Many (2)	100% Yes (5) (2 N/A)	100% Yes (7)	100% Yes (7)	86% Yes (6) 14% Many (1)
Optihealth (1)	0% Yes	0% Yes	0% Yes	0% Yes	0% Yes

2018 Metro4 Region IQR Data Page 14 | 50

		Question								
Res. Agency (# in sample)	#70	#71	#34	#43	#100					
	100% Many (1)	100% Needs Impv (1)	100% Needs Impv (1)	100% Many (1)	100% No (1)					
The New Beginnings (2)	50% Yes (1)	50% Yes (1)	100% Yes (2)	50% Yes (1)	50% Yes (1)					
	50% Needs Impv (1)	50% No (1)		50% No (1)	50% Needs Impv (1)					
TLC (1)	0% Yes	100% Yes (1)	0% Yes	100% Yes (1)	100% Yes (1)					
	100% Many (1)	, ,	100% Many (1)	, ,	, ,					

Chart #17: ISP Development Participation, by Case Management Agency

			Question		
CM Agency (# in sample)	#70	#71	#34	#43	#100
A Step Above (1)	0% Yes 100% Many (1)	100% Yes (1)	100% Yes (1)	100% Yes (1)	100% Yes (1)
Carino (2)	100% Yes (2)	100% Yes (1) (1 N/A)	100% Yes (2)	100% Yes (2)	100% Yes (2)
NMQCM (2)	50% Yes (1) 50% Many (1)	50% Yes (1) 50 No (1)	50% Yes (1) 50% Needs Impv (1)	100% Yes (2)	100% Yes (2)
Peak (2)	0% Yes 100% Many (2)	50% Yes (1) 50% Needs Impv (1)	0% Yes 50% Many (1) 50% Needs Impv (1)	50% Yes (1) 50% Many (1)	50% Yes (1) 50% No (1)
Unidas (8)	57% Yes (4) 38% Many (3) 13% Needs Impv (1)	67% Yes (4) 17% Many (1) 17% No (1) (2 N/A)	88% Yes (7) 13% Many (1)	88% Yes (7) 13% No (1)	38% Yes (3) 38% Many (3) 25% Needs Impv (2)
Unique Opportunities (1)	100% Yes (1)	100% Yes (1)	100% Yes (1)	100% Yes (1)	100% Yes (1)

One foundational component of an individual's ISP is the Long Term Vision, which summarizes what the individual wants to accomplish in the near future (3 to 5 years) in each life area. To that end, Outcomes are to be developed by the Team in a way that results in an accomplishable path to the visions. The 2018 IQR protocol specifically probes the content of identified visions as well as the content and clarity of related outcomes. The chart below details the findings related to identified questions for class members ISPs in the 2018 review.

Question #73: Overall, does the long term vision show expectations for growth and skill building?

Question #169: Does the person have an ISP that contains a complete Vision Section that is based on a long term view?

Question #74: Overall, does the ISP give adequate guidance to achieving the person's long term vision?

Question #82: Overall, are the ISP outcomes related to achieving the person's long term vision?

Question #83: Overall, do the ISP outcomes address the person's major needs?

Question #81: Overall, do the outcomes in the ISP include criteria by which the team can determine when the outcomes have been achieved?

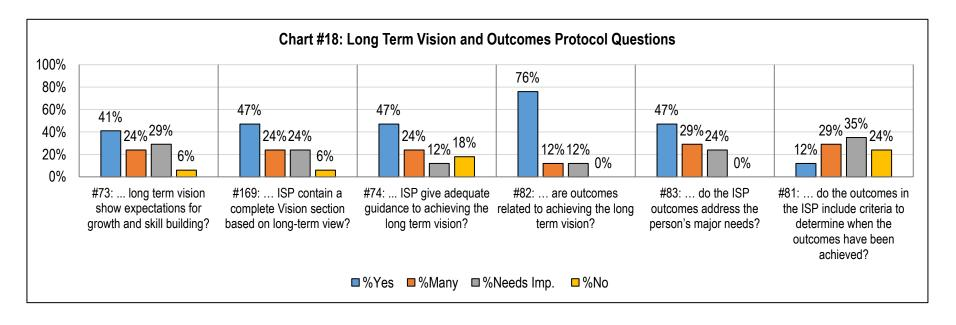


Chart #19: Vision and Outcome Scores, by Residential Agency

			Questio	n		
Res. Agency (# in sample)	#73	#169	#74	#82	#83	#81
At Home Advocacy (1)	100% Yes (1)	100% Yes (1)	0% Yes 100% Many (1)	100% Yes (1)	0% Yes 100% Many (1)	0% Yes 100% Needs Impv (1)
Bright Horizons (1)	0% Yes 100% Many (1)	100% Yes (1)	100% Yes (1)	100% Yes (1)	100% Yes (1)	100% Yes (1)
Dungarvin (1)	0% Yes 100% Many (1)	0% Yes 100% Many (1)	0% Yes 100% Needs Impv (1)	100% Yes (1)	100% Yes (1)	0% Yes 100% Needs Impv (1)
Expressions of Life (2)	0% Yes 50% Many (1) 50% Needs Impv (1)	50% Yes (1) 50% Many (1)	50% Yes (1) 50% Many (1)	100% Yes (2)	0% Yes 50% Many (1) 50% Needs Impv (1)	50% Yes (1) 50% Many (1)
LLCP (7)	43% Yes (3) 57% Many (4)	57% Yes (4) 43% Many (3)	Yes (4) 29% Many (2)	100% Yes (7)	Yes (6) 14% Many (1)	43% Yes (3) 29% Many (2)

2018 Metro4 Region IQR Data Page 16 | 50

			Questio	n		
Res. Agency (# in sample)	#73	#169	#74	#82	#83	#81
			14% Needs Impv (1)			29% Needs Impv (2)
Optihealth (1)	0% Yes	0% Yes	100% Yes (1)	0% Yes	0% Yes	0% Yes
	100% Needs Impv (1)	100% Needs Impv (1)		100% Many (1)	100% No (1)	100% Needs Impv (1)
The New Beginnings (2)	50% Yes (1)	50% Yes (1)	100% Yes (2)	100% Yes (2)	50% Yes (1)	50% Yes (1)
	50% Needs Impv (1)	50% Needs Impv (1)			50% Needs Impv (1)	50% No (1)
TLC (1)	0% Yes	0% Yes	0% Yes	100% Yes (1)	100% Yes (1)	0% Yes
	100% Needs Impv (1)	100% Needs Impv (1)	100% Needs Impv (1)			100% No (1)

Chart #20: Vision and Outcome Scores by Case Management Agency

			Question			
CM Agency (# in sample)	#73	#169	#74	#82	#83	#81
A Step Above (1)	0% Yes	0% Yes	0% Yes	100% Yes (1)	100% Yes (1)	0% Yes
	100% Many (1)	100% Many (1)	100% Many (1)	(0)	4000() ((0)	100% Needs Impv (1)
Carino (2)	100% Yes (2)	100% Yes (2)	100% Yes (2)	100% Yes (2)	100% Yes (2)	100% Yes (2)
NMQCM (2)	100% Yes (2)	100% Yes (2)	50% Yes (1)	100% Yes (2)	50% Yes (1)	50% Yes (1)
			50% Many (1)		50% Many (1)	50% Needs Impv (1)
Peak (2)	0% Yes	0% Yes	50% Yes (1)	0% Yes	0% Yes	0% Yes
	100% Needs Impv (2)	100% Needs Impv (2)	50% Needs Impv (1)	100% Many (2)	50% Many (1)	50% Needs Impv (1)
					50% No (1)	50% No (1)
Unidas (8)	14% Yes (1)	50% Yes (4)	72% Yes (5)	100% Yes (8)	72% Yes (5)	Yes (3)
	72% Many (5)	Many (3)	23% Many (2)		23% Many (2)	23% Many (2)
	23% Needs Impv (2)	14% Needs Impv (1)	14% Needs Impv (1)		14% Needs Impv (1)	23% Needs Impv (2)
						14% No (1)
Unique Opportunities (1)	0% Yes	0% Yes	0% Yes	100% Yes (1)	100% Yes (1)	0% Yes
. ,	100% Many (1)	100% Many (1)	100% Needs Impv (1)	, ,	` '	100% Many (1)

Additional components of an individual's ISP include Action Steps, which should be written in measurable terms, in sequential order which logically leads to the achievement of the related outcome. The data gathered during the implementation of the Action Steps should also be written in measurable terms, so team members can review them and determine if measurable progress toward the outcome is being made. The chart below details the findings related to specific questions which probe the action steps and data collection for class members ISPs in the 2018 review.

2018 Metro4 Region IQR Data Page 17 | 50

Question #75: Is measureable data kept which verifies the consistent implementation of each of the action steps?

Question #76: Does the data kept identify what the person does so a determination can be made regarding the progress/lack of progress?

Question #77: Is each action step in the ISP implemented at a frequency that enables the person to learn new skills?

Question #78: If the person is not successful in achieving action steps, has the team tried to determine why, and change their approach as needed?

Question #79: If the person achieves action steps, does the team move to the next in a progress of steps or develops a new one?

Question #80: Has the person made measureable progress on action steps during the past year?

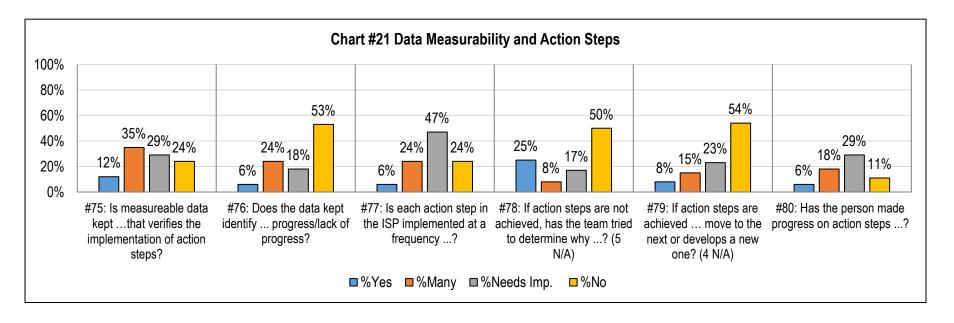


Chart #22: Data and Related ISP Action Step Scores by Residential Agency

	Question						
Res. Agency (# in sample)	#75	#76	#77	#78	#79	#80	
At Home Advocacy (1)	0% Yes	0% Yes	0% Yes	(1 N/A)	0% Yes	0% Yes	
	100% Many (1)	100% No (1)	100% Needs Impv (1)	, ,	100% No (1)	100% No (1)	
Bright Horizons (1)	100% Yes (1)	0% Yes	0% Yes	(1 N/A)	0% Yes	0% Yes	
	, ,	100% Many (1)	100% Needs Impv (1)		100% Needs Impv (1)	100% Many (1)	
Dungarvin (1)	0% Yes	0% Yes	0% Yes	100% Yes (1)	0% Yes	0% Yes	
. , ,	100% Needs Impv (1)	100% No (1)	100% Needs Impv (1)		100% No (1)	100% Needs Impv (1)	
Expressions of Life (2)	0% Yes	0% Yes	0% Yes	50% Yes (1)	0% Yes	0% Yes	
, ,	50% Many (1)	100% Many (2)	50% Many (1)	50% No (1)	100% Needs Impv (2)	50% Many (1)	

2018 Metro4 Region IQR Data Page 18 | 50

	Question						
Res. Agency (# in sample)	#75	#76	#77	#78	#79	#80	
	50% No (1)		50% No (1)			50% No (1)	
LLCP (7)	29% Yes (2)	43% Yes (3)	0% Yes	50% Yes (3)	33% Yes (2)	0% Yes	
	14% Many (1)	14% Needs Impv (1)	43% Many (3)	33% Many (2)	17% Many (1)	43% Many (3)	
	29% Needs Impv (2)	43% No (3)	29% Needs Impv (2)	17% No (1)	50% No (3)	29% Needs Impv (2)	
	29% No (2)		29% No (2)	(1 N/A)	(1 N/A)	29% No (2)	
Optihealth (1)	0% Yes	0% Yes	0% Yes	0% Yes	0% Yes	0% Yes	
	100% Needs Impv (1)	100% No (1)	100% No (1)	100% No (1)	100% No (1)	100% Needs Impv (1)	
The New Beginnings (2)	50% Yes (1)	0% Yes	50% Yes (1)	0% Yes	0% Yes	0% Yes	
	50% No (1)	100% Needs Impv (2)	50% No (1)	100% Needs Impv (1)	100% No (1)	50% Many (1)	
				(1 N/A)	(1 N/A)	50% No (1)	
TLC (1)	100% Yes (1)	0% Yes	0% Yes	(1 N/A)	0% Yes	100% No (1)	
		100% Many (1)	100% Needs Impv (1)		100% No (1)		

Chart #23: Data and Related Action Step Scores by Case Management Agency

			Questic	on		
CM Agency (# in sample)	#75	#76	#77	#78	#79	#80
A Step Above (1)	0% Yes	0% Yes	0% Yes	(1 N/A)	0% Yes	0% Yes
	100% No (1)	100% No (1)	100% Many (1)		100% No (1)	100% No (1)
Carino (2)	0% Yes	0% Yes	0% Yes	50% Yes (1)	50% Yes (1)	0% Yes
	100% Needs Impv (2)	50% Needs Impv (1)	50% Many (1)	50% Many (1)	50% Many (1)	50% Needs Impv (1)
		50% No (1)	50% No (1)			50% No (1)
NMQCM (2)	50% Yes (1)	0% Yes	50% Yes (1)	(2 N/A)	0% Yes	0% Yes
	50% Many (1)	50% Needs Impv (1)	50% Needs Impv (1)	, ,	100% No (1)	50% Many (1)
		50% No (1)	. , ,		(1 N/A) ´	50% No (1)
Peak (2)	50% Yes (1)	0% Yes				
	50% Needs Impv (1)	50% Many (1)	50% Needs Impv (1)	100% No (1)	100% No (2)	50% Needs Impv (1)
		50% No (1)	50% No (1)	(1 N/A)		50% No (1)
Unidas (8)	38% Yes (3)	25% Yes (2)	0% Yes	57% Yes (4)	14% Yes (1)	0% Yes
	13% Many (1)	38% Many (3)	25% Many (2)	14% Many (1)	43% Needs Impv (3)	50% Many (4)
	13% Needs Impv (1)	13% Needs Impv (1)	50% Needs Impv (4)	14% Needs Impv (1)	43% No (3)	25% Needs Impv (2)
	38% No (3)	25% No (2)	25% No (2)	14% No (1)	(1 N/A)	25% No (2)
	, ,	. ,		(1 N/A)	. ,	, ,
Unique Opportunities (1)	0% Yes	100% Yes (1)	0% Yes	0% Yes	0% Yes	0% Yes
, ,	100% Many (1)		100% Many (1)	100% No (1)	100% No (1)	100% Many (1)

2018 Metro4 Region IQR Data Page 19 | 50

In addition to the components listed above, the Teaching and Support Strategies (TSS) are also an integral part of the ISP. T&SS should be developed by the residential and/or day provider responsible for implementing the T&SS. Input from others such as therapists should be included as needed. WDSIs are developed by therapists as a complement to the T&SS. All T&SS and WDSIs should provide guidance for those direct support professionals who support the person in achieving his/her Vision/Outcomes. The following protocol questions in the 2018 IQR relate to the T&SS and implementation of the ISP.

Question #84: Overall, are the T&SS sufficient to ensure consistent implementation of the services planned?

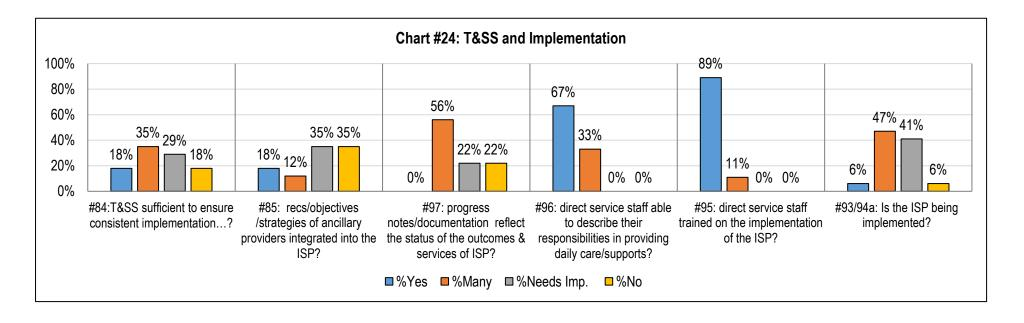
Question #85: Overall, are the recommendations and/or objectives/strategies of ancillary provider integrated into the ISP?

Question #97: Overall, do the progress notes or other documentation in the record reflect the status of the outcomes and services of the key life areas stated in the ISP?

Question #96: Overall, were the direct service staff able to describe their responsibilities in providing daily care/supports to the person?

Question #95: Overall, was the direct service staff trained on the implementation of this person's ISP?

Question #93/94a: Is the ISP being implemented?



2018 Metro4 Region IQR Data Page 20 | 50

Chart #25: T&SS and ISP Implementation Scores by Residential Agency

			Questi	on		
Res. Agency (# in sample)	#84	#85	#97	#96	#95	#94a
At Home Advocacy (1)	0% Yes	0% Yes	0% Yes	100% Yes (1)	100% Yes (1)	0% Yes
	100% Needs Impv (1)	100% Needs Impv (1)	100% Needs Impv (1)			100% Needs Impv (1)
Bright Horizons (1)	0% Yes	0% Yes	0% Yes	100% Yes (1)	100% Yes (1)	0% Yes
	100% Needs Impv (1)	100% No (1)	100% Needs Impv (1)			100% Needs Impv (1)
Dungarvin (1)	0% Yes	0% Yes	0% Yes	0% Yes	0% Yes	0% Yes
	100% Needs Impv (1)	100% Many (1)	100% Needs Impv (1)	100% Many (1)	100% Many (1)	100% Many (1)
Expressions of Life (2)	0% Yes	0% Yes	0% Yes	50% Yes (1)	100% Yes (2)	0% Yes
	100% Needs Impv (2)	50% Many (1)	100% Many (2)	50% Many (1)	, ,	50% Many (1)
	. , ,	50% No (1)	, ,	. , ,		50% No (1)
LLCP (7)	57% Yes (4)	86% Yes (6)	0% Yes	86% Yes (6)	0% Yes	29% Yes (2)
	29% Many (2)	14% Needs Impv (1)	71% Many (5)	14% Many (1)	100% Many (7)	57% Many (4)
	14% Needs Impv (1)	, , ,	29% Needs Impv (2)	. , ,		14% Needs Impv (1)
Optihealth (1)	0% Yes	0% Yes	0% Yes	0% Yes	0% Yes	0% Yes
. , ,	100% No (1)	100% Needs Impv (1)	100% Needs Impv (1)	100% Needs Impv (1)	100% Many (1)	100% Needs Impv (1)
The New Beginnings (2)	0% Yes	50% Yes (1)	0% Yes	100% Yes (2)	50% Yes (1)	0% Yes
	50% Many (1)	50% Many (1)	50% Many (1)	, ,	50% Many (1)	50% Many (1)
	50% Needs Impv (1)		50% No (1)		, ,	50% Needs Impv (1)
TLC (1)	0% Yes	0% Yes	0% Yes	100% Yes (1)	100% Yes (1)	0% Yes
. ,	100% No (1)	100% Needs Impv (1)	100% Needs Impv (1)	, ,	` ,	100% Many (1)

Chart #26: T&SS and ISP Implementation Scores by Case Management Agency

		Question						
CM Agency (# in sample)	#84	#85	#97	#96	#95	#94a		
A Step Above (1)	0% Yes	0% Yes	0% Yes	100% Yes (1)	100% Yes (1)	0% Yes		
, ,	100% Many (1)	100% Needs Impv (1)	100% Needs Impv (1)	, ,	, ,	100% Many (1)		
Carino (2)	100% Yes (2)	100% Yes (2)	0% Yes	100% Yes (2)	100% Yes (2)	0% Yes		
			100% Many (2)			50% Many (1)		
						50% Needs Impv (1)		
NMQCM (2)	0% Yes	0% Yes	0% Yes	100% Yes (2)	100% Yes (2)	0% Yes		
. ,	50% Many (1)	50% Many (1)	50% Many (1)		, ,	50% Many (1)		
	50% Needs Impv (1)	50% Needs Impv (1)	50% Needs Impv (1)			50% Needs Impv (1)		

	Question						
CM Agency (# in sample)	#84	#85	#97	#96	#95	#94a	
Peak (2)	0% Yes	0% Yes	0% Yes	50% Yes (1)	50% Yes (1)	0% Yes	
	100% No (2)	100% Needs Impv (2)	100% Needs Impv (2)	50% Needs Impv (1)	50% Many (1)	50% Many (1)	
	, ,	. , ,	. , ,	. , ,		50% Needs Impv (1)	
Unidas (8)	0% Yes	38% Yes (3)	0% Yes	63% Yes (5)	67% Yes (6)	33% Yes (2)	
	33% Many (2)	38% Many (3)	50% Many (4)	38% Many (3)	33% Many (2)	38% Many (3)	
	67% Needs Impv (6)	33% Needs Impv (2)	38% Needs Impv (3)			33% Needs Impv (2)	
			13% No (1)			13% No (1)	
Unique Opportunities (1)	0% Yes	100% Yes (1)	0% Yes	100% Yes (1)	100% Yes (1)	0% Yes	
	100% Many (1)		100% Many (1)			100% Many (1)	

As evidenced above, the different components of each person's ISP are evaluated. Based on that analysis, an overview of the adequacy of ISP content as well as implementation and effectiveness of the ISP can be determined. There are multiple questions in the 2018 IQR protocol that probe these items, and the level of intensity of services that individuals in the review receive.

Question #72: Does my ISP contain current and accurate information?

Question #133: Has the IDT process been adequate for assessing, planning, implementing and monitoring of services for this person?

Question #92/173: Overall, is the ISP adequate to meet the person's needs?

Question #170: Does the person receive services and supports recommended in the ISP?

Question #94b: Are current services adequate to meet the person's needs?

Question #174: Is the total program of the level of intensity adequate to meet this person's needs?

2018 Metro4 Region IQR Data Page 22 | 50

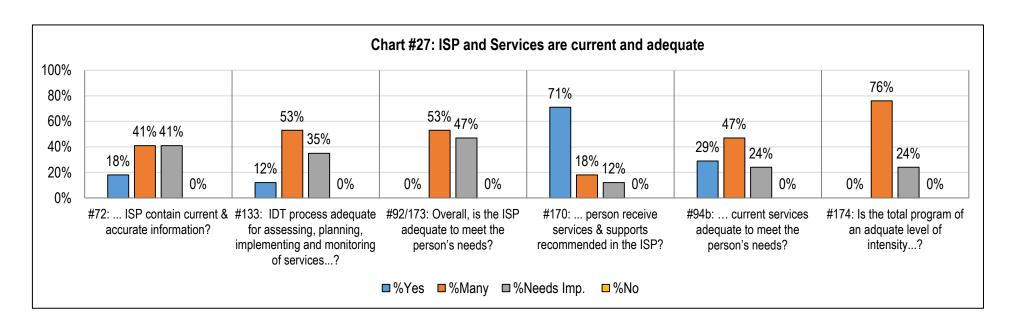


Chart #28: ISP Content and Adequacy Scores, by Residential Agency

			Questio	n		
Res. Agency (# in sample)	#72	#133	#92/173	#170	#94b	#174
At Home Advocacy (1)	0% Yes	0% Yes	0% Yes	100% Yes (1)	100% Yes (1)	0% Yes
	100% Many (1)	100% Needs Impv (1)	100% Needs Impv (1)			100% Needs Impv (1)
Bright Horizons (1)	100% Yes (1)	0% Yes	0% Yes	100% Yes (1)	100% Yes (1)	0% Yes
		100% Many (1)	100% Many (1)			100% Many (1)
Dungarvin (1)	0% Yes	0% Yes	0% Yes	100% Yes (1)	0% Yes	0% Yes
. , ,	100% Many (1)	100% Many (1)	100% Many (1)	, ,	100% Many (1)	100% Many (1)
Expressions of Life (2)	50% Many (1)	0% Yes	0% Yes	100% Yes (2)	0% Yes	0% Yes
	50% Needs Impv (1)	100% Many (2)	100% Many (2)		100% Many (2)	100% Many (2)
LLCP (7)	14% Yes (1)	14% Yes (1)	0% Yes	0% Yes	29% Yes (2)	0% Yes
	57% Many (4)	57% Many (4)	86% Many (6)	100% Many (7)	57% Many (4)	86% Many (6)
	29% Needs Impv (2)	29% Needs Impv (2)	14% Needs Impv (1)		14% Needs Impv (1)	14% Needs Impv (1)
Optihealth (1)	0% Yes	0% Yes	0% Yes	100% Yes (1)	100% Yes (1)	0% Yes
. ,	100% Needs Impv (1)	100% Needs Impv (1)	100% Needs Impv (1)	, ,	, ,	100% Needs Impv (1)
The New Beginnings (2)	0% Yes	0% Yes	0% Yes	100% Yes (2)	0% Yes	0% Yes

2018 Metro4 Region IQR Data Page 23 | 50

	Question							
Res. Agency (# in sample)	#72 #133 #92/173 #170 #94b ;							
	50% Many (1)	100% Needs Impv (2)	50% Many (1)		50% Many (1)	100% Needs Impv (2)		
	50% Needs Impv (1)		50% Needs Impv (1)		50% Needs Impv (1)			
TLC (1)	0% Yes	0% Yes	0% Yes	100% Yes (1)	0% Yes	100% Yes (1)		
. ,	100% Needs Impv (1)	100% Many (1)	100% Needs Impv (1)	, ,	100% Many (1)	` ,		

Chart #29: ISP Content and Adequacy Scores, by Case Management Agency

			Questic	on		
CM Agency						
(# in sample)	#72	#133	#92/173	#170	#94b	#174
A Step Above (1)	0% Yes	0% Yes	0% Yes	100% Yes (1)	100% Yes (1)	0% Yes
	100% Needs Impv (1)	100% Needs Impv (1)	100% Needs Impv (1)			100% Many (1)
Carino (2)	50% Yes (1)	0% Yes	0% Yes	100% Yes (2)	0% Yes	0% Yes
	50% Many (1)	50% Many (1)	100% Many (2)		50% Many (1)	50% Many (1)
		50% Needs Impv (1)			50% Needs Impv (1)	50% Needs Impv (1)
NMQCM (2)	0% Yes	0% Yes	0% Yes	100% Yes (2)	0% Yes	0% Yes
	50% Many (2)	100% Needs Impv (2)	50% Many (1)		50% Many (1)	100% Needs Impv (2)
			50% Needs Impv (1)		50% Needs Impv (1)	
Peak (2)	0% Yes	0% Yes	0% Yes	100% Yes (2)	50% Yes (1)	0% Yes
	100% Needs Impv (2)	50% Many (1)	100% Needs Impv (2)		50% Many (1)	50% Many (1)
		50% Needs Impv (1)				50% Needs Impv (1)
Unidas (8)	13% Yes (1)	0% Yes	0% Yes	100% Yes (8)	13% Yes (1)	0% Yes
	50% Many (4)	88% Many (7)	88% Many (7)		88% Many (7)	88% Many (7)
	38% Needs Impv (3)	13% Needs Impv (1)	13% Needs Impv (1)			13% Needs Impv (1)
Unique Opportunities (1)	0% Yes	0% Yes	0% Yes	100% Yes (1)	0% Yes	0% Yes
	100% Many (1)	100% Many (1)	100% Many (1)		100% Many (1)	100% Many (1)

G. Case Management

Case Management services are intended to be person-centered and are key to enabling people to pursue their desired life outcomes while gaining independence and access to needed services and supports. While the number of findings in the 2018 Metro4 Region IQR in the Case Management area are the third highest of the findings area, the region scored well on some of the case management questions. The charts below detail the related findings.

Question #24: Does the case manager "know" the person?

Question #25: Does the case manager understand his/her role/job?

Question #26: Did the case manager receive training on the topics needed to assist him/her in meeting the needs of this person?

Question #27: Is the case manager available to the person?

Question #28: Was the case manager able to describe the person's health related needs?

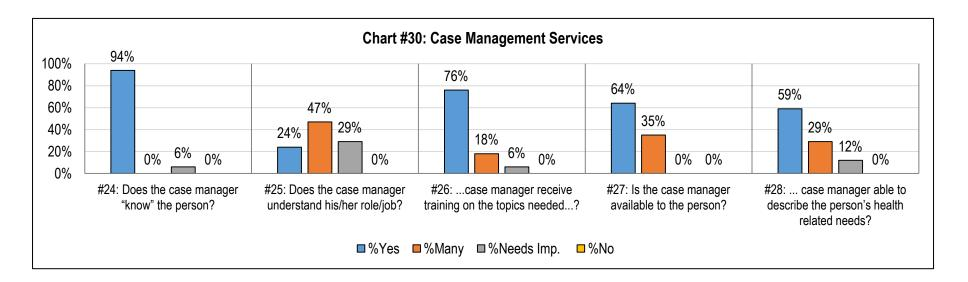


Chart #31: Case Management Scores, by Case Management Agency

			Question		
CM Agency (# in sample)	#24	#25	#26	#27	#28
A Step Above (1)	100% Yes (1)	0% Yes 100% Many (1)	100% Yes (1)	100% Yes (1)	0% Yes 100% Many (1)
Carino (2)	100% Yes (2)	100% Yes (2)	100% Yes (2)	100% Yes (2)	50% Yes (1) 50% Many (1)
NMQCM (2)	100% Yes (2)	0% Yes 100% Many (2)	100% Yes (2)	50% Yes (1) 50% Many (1)	100% Yes (2)
Peak (2)	50% Yes (1) 50% Many (1)	0% Yes 50% Many (1) 50% Needs Impv (1)	100% Yes (2)	50% Yes (1) 50% Many (1)	0% Yes 100% Needs Impv (2)
Unidas (8)	75% Yes (6) 13% Many (1)	13% Yes (1) 63% Many (5)	75% Yes (6) 13% Many (1)	63% Yes (5) Many (3)	88% Yes (7) 13% Needs Impv (1)

2018 Metro4 Region IQR Data Page 25 | 50

		Question							
CM Agency									
(# in sample)	#24	#25	#26	#27	#28				
	13% Needs Impv (1)	Needs Impv (2)	13% Needs Impv (1)						
Unique Opportunities (1)	100% Yes (1)	0% Yes	0% Yes	100% Yes (1)	0% Yes				
		100% Many (1)	100% Many (1)	. ,	100% Many (1)				

Question #29: Does the case manager have an appropriate expectation of growth for this person?

Question #30: Does the case management record contain documentation that the case manager is monitoring and tracking the delivery of services as outlined in the ISP?

Question #31: Does the case manager provide case management services at the level needed by this person?

Question #32: Does the case manager receive the type of level of support needed to do his/her job?

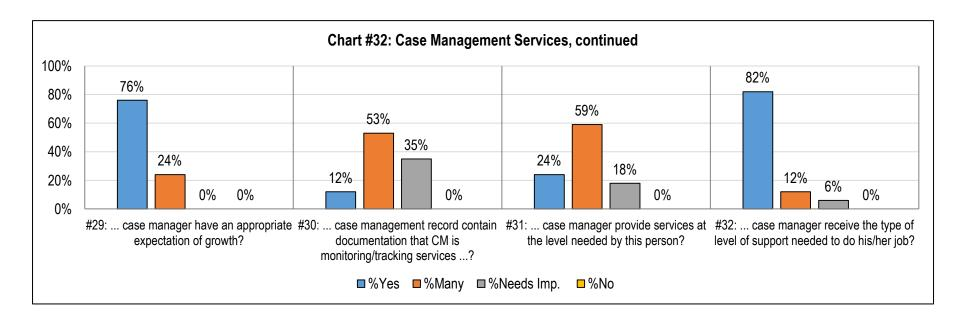


Chart #33: Case Management Scores, by Case Management Agency

	Question							
CM Agency								
(# in sample)	#29	#30	#31	#32				
A Step Above (1)	100% Yes (1)	0% Yes	0% Yes	100% Yes (1)				

2018 Metro4 Region IQR Data Page 26 | 50

	Question						
CM Agency (# in sample)	#29	#30	#31	#32			
		100% Many (1)	100% Many (1)				
Carino (2)	100% Yes (2)	100% Yes (2)	50% Yes (1) 50% Many (1)	100% Yes (2)			
NMQCM (2)	50% Yes (1) 50% Many (1)	50% Yes (1) 50% Needs Impv (1)	0% Yes 100% Many (2)	100% Yes (2)			
Peak (2)	100% Yes (2)	0% Yes 50% Many (1) 50% Needs Impv (1)	0% Yes 50% Many (1) 50% Needs Impv (1)	100% Yes (2)			
Unidas (8)	75% Yes (6) 25% Many (2)	0% Yes 75% Many (6) 25% Needs Impv (2)	13% Yes (1) 50% Many (4) 38% Needs Impv (3)	63% Yes (5) 38% Many (3)			
Unique Opportunities (1)	0% Yes 100% Many (1)	0% Yes 100% Needs Impv (1)	0% Yes 100% Many (1)	0% Yes 100% Many (1)			

H. Supported Employment

Access to competitive integrated employment enables an individual to engage in community life, increase personal resources, improve self-sufficiency and contribute back to the community. The 2018 Waiver Standards emphasize that, "employment should be the first consideration. If someone does not choose employment, the decision should be based on informed choice". Making an informed choice about employment is an individualized process. All people have unique histories and backgrounds, which means that some people may have limited experiences and will require more information to make a decision about employment while others may have a rich and varied employment history and can make an informed choice based on that history.

There are multiple components that make up the process of ensuring Informed Choice. These are probed as part of the Individual Quality Review, and detailed in the tables below. The questions in this section have been updated for 2018 IQR Protocol and reflect questions negotiated with the Parties. Provided in the charts below is the information regarding the participation of the Jackson Class Members in the Metro4 2018 IQR in Supported Employment related areas.

1. Components of Informed Choice: Assessment

Question #134. Does (Name) have a current Person Centered Assessment?

Question #135. Did this assessment address vocational interests, abilities and needs?

Question #136. Did the individual participate personally in the Person Centered Assessment?

Question #137. Did the Guardian participate in the Person Centered Assessment?

2018 Metro4 Region IQR Data Page 27 | 50

Question #138. Is the individual engaged in the Informed Choice Project?

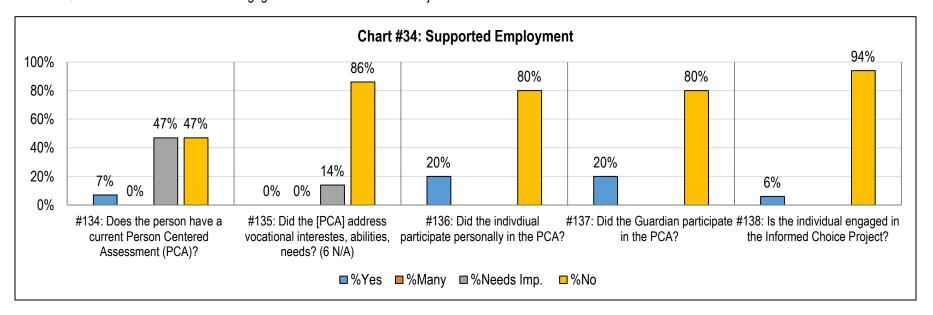


Chart #35: Supported Employment Scores by Provider Agency

	Question						
Res. Agency (# in sample)	#134	#135	#136	#137	#138		
At Home Advocacy (1)	0% Yes 100% No (1)	(1 N/A)	0% Yes 100% No (1)	0% Yes 100% No (1)	0% Yes 100% No (1)		
Bright Horizons (1)	0% Yes 100% Needs Impv (1)	(1 N/A)	100% Yes (1)	100% Yes (1)	0% Yes 100% No (1)		
Dungarvin (1)	0% Yes 100% Needs Impv (1)	0% Yes 100% No (1)	0% Yes 100% No (1)	0% Yes 100% No (1)	0% Yes 100% No (1)		
Expressions of Life (2)	0% Yes 100% Needs Impv (2)	0% Yes 50% Needs Impv (1) 50% No (1)	50% Yes (1) 50% No (1)	0% Yes 100% No (2)	0% Yes 100% No (2)		
LLCP (7)	14% Yes (1) 43% Many (3) 43% Needs Impv (3)	50% Yes (2) 50% No (2) (3 N/A)	71% Yes (5) 29% No (2)	43% Yes (3) 57% No (4)	43% Yes (3) 57% No (4)		
Optihealth (1)	0% Yes 100% Many (1)	0% Yes 100% No (1)	100% Yes (1)	0% Yes 100% No (1)	0% Yes 100% No (1)		

2018 Metro4 Region IQR Data Page 28 | 50

	Question						
Res. Agency (# in sample)	#134	#135	#136	#137	#138		
The New Beginnings (2)	0% Yes 100% Needs Impv (2)	0% Yes 50% Needs Impv (1) 50% No (1)	100% Yes (2)	0% Yes 100% No (2)	0% Yes 100% No (2)		
TLC (1)	0% Yes 100% Many (1)	(1 N/A)	0% Yes 100% No (1)	0% Yes 100% No (1)	0% Yes 100% No (1)		

Chart #36: Supported Employment Scores by Case Management Agency

	Question							
CM Agency (# in sample)	#134	#135	#136	#137	#138			
A Step Above (1)	0% Yes 100% Needs Impv (1)	(1 N/A)	0% Yes 100% No (1)	0% Yes 100% No (1)	0% Yes 100% No (1)			
Carino (2)	0% Yes 50% Many (1) 50% Needs Impv (1)	50% Yes (1) 50% No (1)	50% Yes (1) 50% No (1)	50% Yes (1) 50% No (1)	50% Yes (1) 50% No (1)			
NMQCM (2)	0% Yes 50% Needs Impv (1) 50% No (1)	0% Yes 100% No (1) (1 N/A)	50% Yes (1) 50% No (1)	0% Yes 100% No (2)	0% Yes 100% No (2)			
Peak (2)	0% Yes 100% Many (2)	0% Yes 100% No (1) (1 N/A)	50% Yes (1) 50% No (1)	0% Yes 100% No (2)	0% Yes 100% No (2)			
Unidas (8)	13% Yes (1) 13% Many (1) 75% Needs Impv (6)	20% Yes (1) 40% Needs Impv (2) 40% No (2) (3 N/A)	75% Yes (6) 25% No (2)	75% Yes (2) 25% No (6)	13% Yes (1) 88% No (7)			
Unique Opportunities (1)	0% Yes 100% Many (1)	(1 N/A)	100% Yes (1)	100% Yes (1)	100% Yes (1)			

2. Components of Informed Choice: Information and Experience

Question #139. Has the individual been offered the opportunity to participate in work or job exploration including volunteer work and/or trial work opportunities? Question #140. If #139 is Yes, are these new experiences clearly documented in the ISP Work, Education and/or Volunteer History section? Question #141. If #139 is No, is the individual trying new discovery experiences in the community to determine interests, abilities, skills and needs?

2018 Metro4 Region IQR Data Page 29 | 50 Question #142. Has the Guardian had the opportunity to gain information on how the individual responded during job exploration activities such as volunteering and/or trial work experiences?

Question #143. Has the individual received information regarding the range of employment options available to him/her? Question #144. Has the Guardian received information regarding the range of employment options available for the individual?

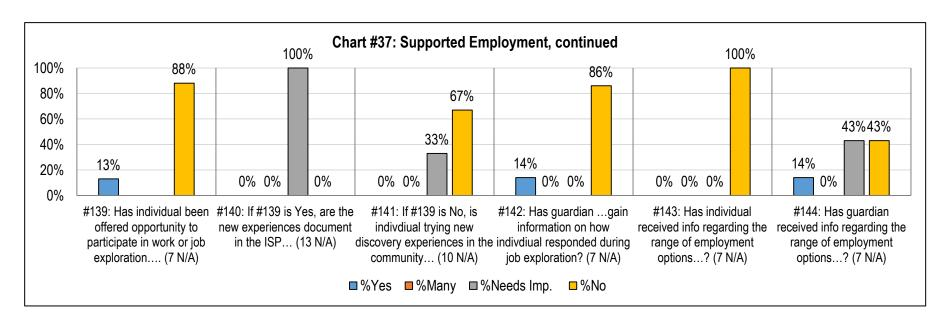


Chart #38: Supported Employment Scores by Provider Agency

		Question					
Res. Agency							
(# in sample)	#139	#140	#141	#142	#143	#144	
At Home Advocacy (1)	(1 N/A)	(1 N/A)	(1 N/A)	(1 N/A)	(1 N/A)	(1 N/A)	
Bright Horizons (1)	(1 N/A)	(1 N/A)	(1 N/A)	(1 N/A)	(1 N/A)	(1 N/A)	
Dungarvin (1)	0% Yes	(1 N/A)	0% Yes	0% Yes	0% Yes	0% Yes	
	100% No (1)		100% No (1)	100% No (1)	100% Needs Impv (1)	100% Needs Impv (1)	
Expressions of Life (2)	100% Yes (1)	100% Yes (1)	(2 N/A)	100% Yes (1)	100% Yes (1)	100% Yes (1)	
	(1 N/A)	(1 N/A)		(1 N/A)	(1 N/A)	(1 N/A)	
LLCP (7)	50% Yes (2)	50% Yes (1)	0% Yes	50% Yes (2)	25% Yes (1)	50% Yes (2)	
	50% No (2)	50% No (1)	100% No (2)	50% No (2)	25% Many (1)	25% Needs Impv (1)	
	(3 N/A)	(5 N/A)	(5 N/A)	(3 N/A)	25% Needs Impv (1)	25% No (1)	
					25% No (1)	(3 N/A)	

2018 Metro4 Region IQR Data Page 30 | 50

	Question						
Res. Agency (# in sample)	#139	#140	#141	#142	#143	#144	
					(3 N/A)		
Optihealth (1)	0% Yes	(1 N/A)	0% Yes	0% Yes	0% Yes	0% Yes	
. , ,	100% No (1)		100% Needs Impv (1)	100% No (1)	100% Needs Impv (1)	100% No (1)	
The New Beginnings (2)	0% Yes	(2 N/A)	0% Yes	50% Yes (1)	0% Yes	0% Yes	
	100% No (2)		100% No (2)	50% No (1)	100% No (2)	100% No (2)	
TLC (1)	(1 N/A)	(1 N/A)	(1 N/A)	(1 N/A)	(1 N/A)	(1 N/A)	

Chart #39: Supported Employment Scores by Case Management Agency

	Question					
CM Agency (# in sample)	#139	#140	#141	#142	#143	#144
A Step Above (1)	(1 N/A)	(1 N/A)	(1 N/A)	(1 N/A)	(1 N/A)	(1 N/A)
Carino (2)	50% Yes (1)	100% Yes (1)	0% Yes	50% Yes (1)	0% Yes	50% Yes (1)
	50% No (1)	(1 N/A)	100% No (1)	50% No (1)	50% Many (1)	50% Needs Impv (1)
			(1 N/A)		50% Needs Impv (1)	
NMQCM (2)	0% Yes	(2 N/A)	0% Yes	0% Yes	0% Yes	0% Yes
	100% No (1)		100% No (1)	100% No (2)	100% No (1)	100% No (2)
	(1 N/A)		(1 N/A)		(1 N/A)	
Peak (2)	0% Yes	(2 N/A)	0% Yes	0% Yes	0% Yes	0% Yes
	100% No (1)		100% Needs Impv (1)	100% No (1)	100% Needs Impv (1)	100% No (1)
	(1 N/A)		(1 N/A)	(1 N/A)	(1 N/A)	(1 N/A)
Unidas (8)	40% Yes (2)	50% Yes (1)	0% Yes	60% Yes (3)	40% Yes (2)	40% Yes (2)
	60% No (3)	50% Many (1)	100% No (3)	40% No (2)	20% Needs Impv (1)	20% Needs Impv (1)
	(3 N/A)	(6 N/A	(5 N/A)	(3 N/A)	40% No (2)	40% No (2)
	,				(3 N/A)	(3 N/A)
Unique Opportunities (1)	(1 N/A)	(1 N/A)	(1 N/A)	(1 N/A)	(1 N/A)	(1 N/A)

3. Components of Informed Choice: <u>Identification of Employment Barriers/Issues.</u>

Question #145. If there are barriers to employment, has the Team, including the individual, addressed how to overcome those barriers to employment and integrating clinical info, AT, & therapies as necessary...?

Question #146. If there are barriers to employment, has the Team addressed with the Guardian how to overcome those barriers to employment and integrating clinical info, AT, & therapies as necessary...?

Page 31 | 50

Question #147. Has the individual participated in work or volunteer activities during the past year?

Question #148. Has the individual identified what type of work or volunteer activities he/she would like to do? Question #149. Does the Guardian support him/her working?

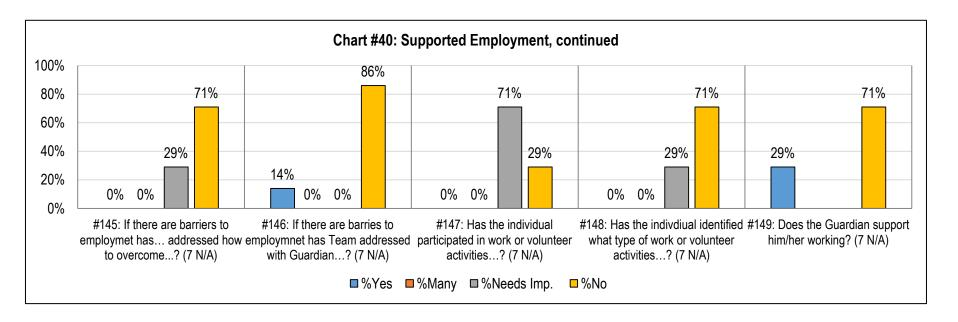


Chart #41: Supported Employment Scores by Provider Agency

		Question							
Res. Agency (# in sample)	#145	#146	#147	#148	#149				
At Home Advocacy (1)	(1 N/A)	(1 N/A)	(1 N/A)	(1 N/A)	(1 N/A)				
Bright Horizons (1)	(1 N/A)	(1 N/A)	(1 N/A)	(1 N/A)	(1 N/A)				
Dungarvin (1)	0% Yes 100% No (1)	0% Yes 100% No (1)	0% Yes 100% No (1)	0% Yes 100% Needs Impv (1)	0% Yes 100% No (1)				
Expressions of Life (2)	100% Yes (1) (1 N/A)	100% Yes (1) (1 N/A)	100% Yes (1) (1 N/A)	100% Yes (1) (1 N/A)	100% Yes (1) (1 N/A)				
LLCP (7)	50% Yes (2) 25% Needs Impv (1) 25% No (1) (3 N/A)	25% Yes (1) 25% Many (1) 50% No (2) (3 N/A)	50% Yes (2) 50% No (2) (3 N/A)	50% Yes (2) 50% No (2) (3 N/A)	50% Yes (2) 50% No (2) (3 N/A)				
Optihealth (1)	0% Yes	0% Yes	100% Yes (1)	0% Yes	0% Yes				

2018 Metro4 Region IQR Data Page 32 | 50

	Question							
Res. Agency (# in sample)	#145	#146	#147	#148	#149			
	100% Needs Impv (1)	100% No (1)		100% Needs Impv (1)	100% No (1)			
The New Beginnings (2)	0% Yes 100% No (2)	0% Yes 100% No (2)	0% Yes 100% No (2)	0% Yes 100% No (2)	0% Yes 100% No (2)			
TLC (1)	(1 N/A)							

Chart #42: Supported Employment Scores by Case Management Agency

			Question		
CM Agency (# in sample)	#145	#146	#147	#148	#149
A Step Above (1)	(1 N/A)	(1 N/A)	(1 N/A)	(1 N/A)	(1 N/A)
Carino (2)	50% Yes (1) 50% No (1)	0% Yes 50% Many (1) 50% No (1)	50% Yes (1) 50% No (1)	50% Yes (1) 50% No (1)	50% Yes (1) 50% No (1)
NMQCM (2)	0% Yes 100% No (1) (1 N/A)	0% Yes 100% No (1) (1 N/A)	0% Yes 100% No (1) (1 N/A)	0% Yes 100% No (1) (1 N/A)	0% Yes 100% No (1) (1 N/A)
Peak (2)	0% Yes 100% Needs Impv (1) (1 N/A)	0% Yes 100% No (1) (1 N/A)	100% Yes (1) (1 N/A)	0% Yes 100% Needs Impv (1) (1 N/A)	0% Yes 100% No (1) (1 N/A)
Unidas (8)	40% Yes (2) 20% Needs Impv (1) 20% No (2) (3 N/A)	40% Yes (2) 60% No (3) (3 N/A)	40% Yes (2) 60% No (3) (3 N/A)	40% Yes (2) 20% Needs Impv (1) 20% No (2) (3 N/A)	40% Yes (2) 60% No (3) (3 N/A)
Unique Opportunities (1)	(1 N/A)	(1 N/A)	(1 N/A)	(1 N/A)	(1 N/A)

4. JCMs Involved in Supported Employment
Question #150. Is (Name) is involved in the DVR Outreach Project?
Question #151. Is the individual engaged in Supported Employment?
Question #152. Is the individual working in accordance with the following?

Question #153. Does the person have a Career Development Plan?

2018 Metro4 Region IQR Data Page 33 | 50

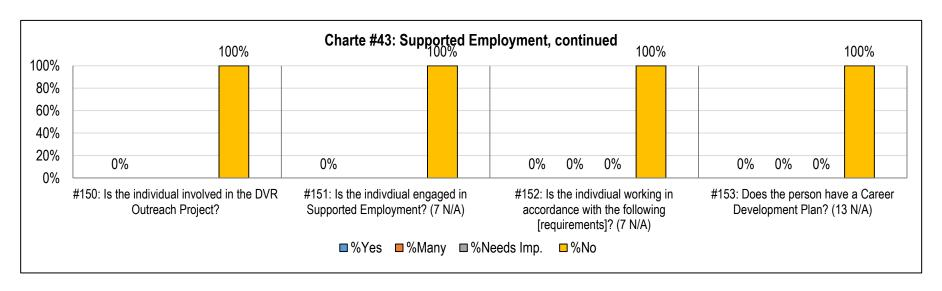


Chart #44: Supported Employment Scores by Provider Agency

	Question						
Res. Agency (# in sample)	#150	#151	#152	#153			
At Home Advocacy (1)	0% Yes 100% No (1)	(1 N/A)	(1 N/A)	(1 N/A)			
Bright Horizons (1)	0% Yes 100% No (1)	(1 N/A)	(1 N/A)	(1 N/A)			
Dungarvin (1)	0% Yes 100% No (1)	0% Yes 100% No (1)	0% Yes 100% No (1)	(1 N/A)			
Expressions of Life (2)	50% Yes (1) 50% No (1)	100% Yes (1) (1 N/A)	0% Yes 100% Many (1) (1 N/a)	0% Yes 100% Many (1) (1 N/A)			
LLCP (7)	0% Yes 100% No (7)	50% Yes (2) 50% No (2) (3 N/A)	25% Yes (1) 25% Many (1) 50% No (2) (3 N/A)	0% Yes 50% Many (1) 50% Needs Impv (1) (5 N/A)			
Optihealth (1)	0% Yes 100% No (1)	0% Yes 100% No (1)	0% Yes 100% No (1)	(1 N/A)			
The New Beginnings (2)	0% Yes 100% No (2)	0% Yes 100% No (2)	0% Yes 100% No (2)	(2 N/A)			

2018 Metro4 Region IQR Data Page 34 | 50

	Question				
Res. Agency (# in sample)	#150	#151	#152	#153	
TLC (1)	0% Yes 100% No (1)	(1 N/A)	(1 N/A)	(1 N/A)	

Chart #45: Supported Employment Scores by Case Management Agency

	Question				
CM Agency (# in sample)	#150	#151	#152	#153	
A Step Above (1)	0% Yes 100% No (1)	(1 N/A)	(1 N/A)	(1 N/A)	
Carino (2)	0% Yes 100% No (2)	50% Yes (1) 50% No (1)	50% Yes (1) 50% No (1)	0% Yes 100% Many (1) (1 N/A)	
NMQCM (2)	0% Yes 100% No (2)	0% Yes 100% No (1) (1 N/A)	0% Yes 100% No (1) (1 N/A)	(2 N/A)	
Peak (2)	0% Yes 100% No (2)	0% Yes 100% No (1) (1 N/A)	0% Yes 100% No (1) (1 N/A)	(2 N/A)	
Unidas (8)	13% Yes (1) 88% No (7)	40% Yes (2) 60% No (3) (3 N/A)	40% Yes (2) 60% No (3) (3 N/A)	0% Yes 50% Many (1) 50% Needs Impv (1) (6 N/A)	
Unique Opportunities (1)	0% Yes 100% No (1)	(1 N/A)	(1 N/A)	(1 N/A)	

2018 Metro4 Region IQR Data Page 35 | 50

I. IQR Scored Protocol Questions

Below are all of the questions in the protocol and the scores of the Metro4 Region Review. The questions that are highlighted below are also included in the data above.

Question	2018 (sample=16)
CASE MANAGEMENT	
24. Does the case manager "know" the person? CPRQ26; '17IQR#8c	81% Yes (13) 13% Many (2) 6% Needs Impv (1)
25. Does the case manager understand his/her role/job? CPRQ27 '17IQR#16	19% Yes (3) 63% Many (10) 19% Needs Impv (3)
26. Did the case manager receive training on the topics needed to assist him/her in meeting the needs of this person? CPRQ28	81% Yes (13) 13% Many (2) 6% Needs Impv (1)
27. Is the case manager available to the person? CPRQ29; '17IQR#16a	69% Yes (11) 31% Many (5)
28. Was the case manager able to describe the person's health related needs? CPRQ30	63% Yes (10) 19% Many (3) 19% Needs Impv (3)
29. Does the case manager have an appropriate expectation of growth for this person? CPRQ31	75% Yes (12) 25% Many (4)
30. Does the case management record contain documentation that the case manager is monitoring and tracking the delivery of services as outlined in the ISP? CPRQ32; '17IQR#16b	19% Yes (3) 50% Many (8) 31% Needs Imp (5)
31. Does the case manager provide case management services at the level needed by this person? CPRQ33; '17IQR#16c	13% Yes (2) 63% Many (10) 25% Needs Impv (4)
32. Does the case manager receive the type and level of support needed to do his/her job? CPRQ34	75% Yes (12) 25% Many (4)
EMPLOYMENT AND DAY	

2018 Metro4 Region IQR Data Page 36 | 50

Question	2018 (sample=16)
33. Does the direct services staff "know" the person? CPRQ35; '17IQR#8a	94% Yes (15) 6% Many (1)
34. Does the direct service staff have input into the person's ISP? CPRQ36	75% Yes (12) 13% Many (2) 13% Needs Impv (2)
35. Did the direct service staff receive training on implementing this person's ISP? CPRQ37	75% Yes (12) 25% Many (4)
36. Was the direct service staff able to describe this person's health-related needs? CPRQ38	75% Yes (12) 19% Many (3) 6% Needs Impv (1)
37. Was the direct service staff able to describe his/her responsibilities in providing daily care/supports to the person? CPRQ39	75% Yes (12) 19% Many (3) 6% Needs Impv (1)
37a. Was the direct service staff able to provide specific information regarding the person's daily activities? CPRQ39a	94% Yes (15) 6% No (1)
37b. Can the direct service staff describe his/her responsibilities in implementing this person's ISP, including outcomes, action plans, and WDSIs? CPRQ39b	75% Yes (12) 13% Many (2) 13% Needs Impv (2)
38. Did the direct service staff have training in the ISP process? CPRQ40	63% Yes (10) 31% Many (5) 6% Needs Impv (1)
39. Did the direct service staff have training on the provider's complaint process and how to report abuse, neglect and exploitation? CPRQ41	88% Yes (14) 13% Many (2)
40. Does the direct service staff have an appropriate expectation of growth for this person? CPRQ42	94% Yes (15) 6% Many (1)
41. Does the person's day/work environment generally clean, free of safety hazards and conducive to the work/activity intended? CPRQ43	100% Yes (16)
RESIDENTIAL	
42. Does the residential direct services staff "know" the person? CPRQ44; '17IQR#8b	94% Yes (15) 6% Needs Impv (1)
43. Does the direct service staff have input into the person's ISP? CPRQ45	88% Yes (14) 6% Many (1) 6% No (1)

2018 Metro4 Region IQR Data Page 37 | 50

Question	2018 (sample=16)
44. Did the direct service staff receive training on implementing this person's ISP? CPRQ46	100% Yes (16)
45. Is the residence safe for individuals (void of hazards)? CPRQ47	88% Yes (14) 6% Many (1) 6% Needs Impv (1)
46. Was the residential direct service staff able to describe this person's health-related needs? CPRQ48	50% Yes (8) 50% Many (8)
47. Was the direct service staff able to describe his/her responsibilities in providing daily care/supports to the person? CPRQ49	75% Yes (12) 19% Many (3) 6% Needs Impv (1)
47a. Was the direct service staff able to provide specific information regarding the person's daily activities? CPRQ49a	94% Yes (15) 6% Many (1)
47b. Can the direct service staff describe his/her responsibilities in implementing this person's ISP, including outcomes, action plans, and WDSIs? CPRQ49b	81% Yes (13) 13% Many (2) 6% No (1)
48. Did the residential direct service staff have training in the ISP process? CPRQ50	69% Yes (11) 19% Many (3) 6% Needs Impv (1) 6% No (1)
49. Did the direct service staff have training on the provider's complaint process and how to report abuse, neglect and exploitation? CPRQ51	100% Yes (16)
50. Does the residential direct service staff have an appropriate expectation of growth for this person? CPRQ52	81% Yes (13) 6% Many (1) 6% Needs Impv (1) 6% No (1)
51. Does the person's residential environment offer a minimal level of quality of life? CPRQ53	75% Yes (12) 25% Many (4)
HEALTH	
52. Overall, were the team members interviewed able to describe the person's health-related needs? CPRQ54; '17IQR#21b	31% Yes (5) 63% Many (10) 6% Needs Impv (1)
53. Is there evidence that the IDT discussed the person's health related issues? CPRQ55; '17IQR#21	25% Yes (4) 63% Many (10) 13% Needs Impv (2)

2018 Metro4 Region IQR Data Page 38 | 50

Question	2018 (sample=16)
54. Was the eChat updated timely? '17IQR#18g	50% Yes (8) 13% Many (2) 25% Needs Impv (4) 13% No (2)
55. Are all of the individual's needed medical treatments timely received? 17IQR#19	38% Yes (6) 44% Many (7) 13% Needs Impv (2) 6% No (1)
56. Does the individual receive routine/scheduled medical treatment? 17IQR#19a	50% Yes (8) 31% Many (5) 19% Needs Impv (3)
57. Does the individual receive medication as prescribed? 17IQR#19e	31% Yes (5) 38% Many (6) 25% Needs Impv (4) 6% No (1)
58. Does my nurse provide oversight of health needs (i.e. weight records, vitals, lab reports, PRN medication use, seizure records) in order to ensure accuracy, identify and respond to new issues? '17IQR#20b	6% Yes (1) 25% Many (4) 63% Needs Impv (10) 6% No (1)
59. Are nursing services provided as needed by the individual? 17IQR#20	6% Yes (1) 31% Many (5) 63% Needs Impv (10)
60. Is the CARMP is accurate? '17IQR#21f	38% Yes (5) 38% Many (5) 15% Needs Impv (2) 8% No (1) (3 N/A)
61. Is the CARMP consistently implemented as intended?	54% Yes (7) 46% Many (6) (3 N/A)
62. Are the person's health supports/needs being adequately addressed? CPRQ56; '17IQR#19	0% Yes 56% Many (9) 44% Needs Impv (7)
ASSESSMENTS	
63. Did the team consider what assessments the person needs and would be relevant to the team's planning efforts? CPRQ57	25% Yes (4) 69% Many (11)

2018 Metro4 Region IQR Data Page 39 | 50

Question	2018 (sample=16)
	6% Needs Impv (1)
64. Has the individual received all age and gender appropriate health screenings, in accordance with national best practice and/or as recommended by his/her PCP or other health care professionals? '17IQR#18a	6% Yes (1) 81% Many (13) 13% Needs Impv (2)
65. Did the team arrange for and obtain the needed, relevant assessments? CPRQ58; '17IQR#18	19% Yes (3) 63% Many (10) 19% Needs Impv (3)
66. Are the assessments adequate for planning? CPRQ59; '17IQR#4f	19% Yes (3) 44% Many (7) 38% Needs Impv (6)
67. Were the recommendations from assessments used in planning? CPRQ60; '17IQR#5	19% Yes (3) 50% Many (8) 19% Needs Impv (3) 13% No (2)
68. For medical, clinical or health related rec's, has a DCF been completed if the individual and/or their guardian/health care decision maker have decided not to follow all or part of an order, rec, or suggestion? '17IQR#5c	44% Yes (4) 22% Needs Impv (2) 33% No (3) (7 N/A)
ADEQUACY OF PLANNING AND ADEQUACY OF SERVICES	
69. Is there a document called an Individual Service Plan (ISP) that was developed within the past year? CPRQ61; '17IQR#9	100% Yes (16)
70. Was the ISP developed by an appropriately constituted IDT? CPRQ62; '17IQR#3	50% Yes (8) 44% Many (7) 6% Needs Impv (1)
71. For any team members not physically present at the IDT meeting, is there evidence of their participation in the development of the ISP? CPRQ63; '17IQR#3d	69% Yes (9) 8% Many (1) 8% Needs Impv (1) 15% No (2) (3 N/A)
72. Does my ISP contain current and accurate information? '17IQR#6	13% Yes (2) 50% Many (8) 38% Needs Impv (6)
73. Overall, does the long term vision show expectations for growth and skill building? CPRQ64; '17IQR#7b	31% Yes (5) 44% Many (7) 25% Needs Impv (4)

2018 Metro4 Region IQR Data

Question	2018 (sample=16)
74. Overall, does the ISP give adequate guidance to achieving the person's long-term vision? CPRQ65; '17IQR#7c	56% Yes (9) 25% Many (4) 19% Needs Impv (3)
75. Is measurable data kept which verifies the consistent implementation of each of the action steps? '17IQR#12a	31% Yes (5) 19% Many (3) 25% Needs Impv (4) 25% No (4)
76. Does the data kept identify what the person does so a determination regarding progress/lack of progress? '17IQR#12b	100% Yes (16)
77. Is each action step in the ISP implemented at a frequency that enables the person to learn new skills? '17IQR#12c	50% Yes (8) 44% Many (7) 6% Needs Impv (1)
78. If the person is not successful in achieving actions steps, has the team tried to determine why, and change their approach if needed? 17IQR#12d	69% Yes (9) 8% Many (1) 8% Needs Impv (1) 15% No (2) (3 N/A)
79. If the person achieves action steps, does the team move to the next in the progression of steps or develops a new one? '17IQR#12e	13% Yes (2) 50% Many (8) 38% Needs Impv (6)
80. Has the person made measurable progress on actions steps during this past year?'17IQR#13b	31% Yes (5) 44% Many (7) 25% Needs Impv (4)
81. Overall, do the outcomes in the ISP include criteria by which the team can determine when the outcome(s) have been achieved? CPRQ67; '17IQR#7e	56% Yes (9) 25% Many (4) 19% Needs Impv (3)
82. Overall, are the ISP outcomes related to achieving the person's long-term vision? CPRQ68; '17IQR#7d	88% Yes (14) 13% Many (2)
83. Overall, do the ISP outcomes address the person's major needs? CPRQ69; '17IQR#7g	63% Yes (10) 25% Many (4) 6% Need Impv (1) 6% No (1)
84. Overall, are the Teaching and Support Strategies sufficient to ensure consistent implementation of the services planned? CPRQ71; '17IQR#7i	25% Yes (4) 19% Many (3) 44% Needs Impv (7) 13% No (2)

2018 Metro4 Region IQR Data Page 41 | 50

Question	2018 (sample=16)
85. Overall, are the recommendations and/or objectives/strategies of ancillary providers integrated into the ISP? CPRQ72; '17IQR#7m	44% Yes (7) 19% Many (3) 25% Needs Impv (4) 13% No (2)
86. Has the person made measurable progress in therapy this year? '17IQR#13a	44% Yes (7) 19% Many (3) 25% Needs Impv (4) 13% No (2)
87. If needed, does the ISP contain a specific Medical Emergency Response Plan (MERP)? CPRQ73b '17IQR#20c	38% Yes (6) 31% Many (5) 25% Needs Impv (4) 6% No (1)
88. Does the ISP contain information regarding primary health (medical) care? CPRQ74	94% Yes (15) 6% Many (1)
88a. Does the ISP face sheet contain contact information for the PCP? CPRQ74a	100% Yes (16)
88b. Is the Healthcare coordinator's name and contact information listed in the ISP? CPRQ74b	100% Yes (16)
89. Does the ISP reflect how the person will obtain prescribed medications? CPRQ76	88% Yes (14) 13% Many (2)
90. Does the ISP reflect how the person will get to work/day activities, shopping, and social activities? CPRQ75	100% Yes (16)
91. Does the ISP contain a list of adaptive equipment needed and who will provide it? CPRQ77; '17IQR#25a	38% Yes (6) 38% Many (6) 13% Needs Impv (2)
92. Overall, is the ISP adequate to meet the person's needs? CPRQ78; '17IQR#7	0% Yes 69% Many (11) 31% Needs Impv (5)
93. Is the ISP being implemented? (If 92 is "3") CPRQ79 '17IQR#12	(16 N/A)
94a. Is the ISP being implemented? (If 92 is "0", "1", or "2") CPRQ80a '17IQR#12	13% Yes (2) 50% Many (8) 31% Needs Impv (5) 6% No (1)
94b. Are current services adequate to meet the person's needs? CPRQ80b '17IQR#11	31% Yes (5) 56% Many (9) 13% Needs Impv (2)

2018 Metro4 Region IQR Data Page 42 | 50

Question	2018 (sample=16)
95. Overall, was the direct service staff trained on the implementation of this person's ISP? CPRQ81	81% Yes (13) 19% Many (3)
96. Overall, were the direct service staff able to describe their responsibilities in providing daily care/supports to the person? CPRQ82;	75% Yes (12) 19% Many (3) 6% Needs Impv (1)
97. Overall, do the progress notes or other documentation in the record reflect the status of the outcomes and services of the key life areas stated in the ISP? CPRQ83	0% 50% Many (8) 44% Needs Impv (7) 6% No (1)
EXPECTATION OF GROWTH AND QUALITY OF LIFE, SATISFACTION	
98. Based on all of the evidence, has the person achieved progress in the past year? CPRQ84; '17IQR#13	13% Yes (2) 69% Many (11) 19% Needs Impv (3)
99. Overall, does the IDT have an appropriate expectation of growth for this person? CPRQ85; '17IQR#8d	63% Yes (10) 38% Many (6)
100. Was the person provided the assistance and support needed to participate meaningfully in the planning process? CPRQ86; '17IQR#1b	63% Yes (10) 19% Many (3) 13% Needs Impv (2) 6% No (1)
101. Is the person offered a range of opportunities for participation in each life area? CPRQ87	75% Yes (12) 19% Many (3) 6% Needs Impv (1)
102. Does the person have the opportunity to make informed choices? CPRQ88; '17IQR#30	75% Yes (6) 13% Many (1) 13% No (1) (8 CND)
102a. About where and with whom to live? CPRQ89; '17IQR#23c	80% Yes (4) 20% No (1) (11 CND)
102b. About where and with whom to work/spend his/her day? CPRQ90; '17IQR#23d	75% Yes (6) 13% Many (1) 13% No (1) (8 CND)
102c. About where and with whom to socialize/spend leisure time? CPRQ91	71% Yes (5) 14% Many (1) 14% No (1)

2018 Metro4 Region IQR Data Page 43 | 50

Question	2018 (sample=16)
	(9 CND)
103. Does the evidence support that providers do not prevent the person from pursuing relationships and are respecting the rights of this person? CPRQ92; '17IQR#31f	100% Yes (16)
104. Overall, were the direct service staff interviewed trained on the provider's complaint process? CPRQ93*	94% Yes (15) 6% Many (1)
105. Overall, were all team members interviewed trained or knowledgeable on how to report abuse, neglect and exploitation? CPR 93*; '17IQR#35a	100% Yes (16)
106. Does this person and/or guardian have access to the complaint processes/procedures? CPRQ94	81% Yes (13) 19% No (3)
107. Does the individual have restrictions that should be reviewed by a Human Rights Committee? '17IQR#34h	75% Yes (6) 13% Many (1) 13% No (1) (8 CND)
108. If there are restrictions that should be reviewed by HRC, have the restrictions been reviewed (quarterly) and approved (annually) by the HRC? If no, describe why. '17IQR#34i	69% Yes (9) 8% Many (1) 23% Needs Impv (3) (3 N/A)
109. If there are restrictions that should be reviewed by HRC, is a plan to enable the individual to regain his/her rights and reduce or eliminate these restrictions? '17IQR#34j	36% Yes (4) 9% Many (1) 55% No (6) (5 N/A)
110. Is the person protected from abuse, neglect and exploitation? '17IQR#35	75% Yes (12) 6% Many (1) 13% Needs Impv (2) 6% No (1)
111. Have all incidents of suspected abuse, neglect and exploitation been reported and investigated? '17IQR#35b	78% Yes (7) 11% Many (1) 11% Needs Impv (7 N/A)
112. Is the individual safe? '17IQR#24	63% Yes (10) 31% Many (5) 6% Needs Impv (1)
113. What is the level of participation of the legal guardian in this person's life and service planning? CPRQ 97; '17IQR#15a	31% Active (5) 31% Moderate (5) 38% Limited (6)

2018 Metro4 Region IQR Data Page 44 | 50

Question	2018 (sample=16)
114. If the person is retired, does he/she have opportunities to engage in activities of interest during the day? CPRQ 100; '17IQR#29b	71% Yes (5) 29% Needs Impv (2) (9 N/A)
115. Does the person have daily choices/appropriate autonomy over his/her life? CPRQ101 '17IQR#30	94% Yes (15) 6% Needs Impv (1)
116. Have the person's cultural preferences been accommodated? CPRQ102; '17IQR#31e	94% Yes (15) 6% Many (1)
117. Is the person treated with dignity and respect? CPRQ103; '17IQR#34c	31% Yes (5) 50% Many (8) 19% Needs Impv (3)
118. Does the person have food and drink available according to their specific nutritional needs and recommendations? CPRQ108; '17IQR#23e	94% Yes (15) 6% Needs Impv (1)
119. Does the person have sufficient personal money? CPRQ110 '17IQR#34f	100% Yes (16)
120. Does the person get along with their day program/employment provider staff? CPRQ111	100% Yes (12) (4 CND)
121. Does the person get along with their residential provider staff? CPRQ112	100% Yes (13) (3 CND)
TEAM PROCESS	
122. Are the individual members of the IDT following up on their responsibilities? CPRQ 114; '17IQR#10	13% Yes (2) 50% Many (8) 38% Needs Impv (6)
123. If there is evidence of situations in which the team failed to reach a consensus on the person's service and support needs, has the team made efforts to build consensus? CPRQ 115; '17IQR#17c	(16 NA)
124. Do records or facts exist to indicate that the team convened meetings as needed due to changed circumstances and/or needs? CPRQ 116; '17IQR#17d	50% Yes (7) 36% Many (5) 7% Needs Impv (1) 7% No (1) (2 N/A)
125. Is there adequate communication among team members between meetings to ensure the person's program can be/is being implemented? CPRQ117	94% Yes (15) 6% Many (1)
126. Do you recommend Dispute Resolution for this IDT? CPRQ118	0% Yes 100% No (16)
127. Is there evidence or documentation of physical regression in the last year? CPRQ119 '17IQR#14a	25% Yes (4)

2018 Metro4 Region IQR Data Page 45 | 50

Question	2018 (sample=16)
	75% No (12)
128. Is there evidence or documentation of behavioral or functional regression in the last year? CPRQ120; '17IQR14c	19% Yes (3) 81% No (13)
129. If #127 OR #128 is scored "Yes", is the IDT adequately addressing the regression? CPRQ121;	100% Yes (4) (12 N/A)
130. Has the person changed residential/day services in the last year? CPRQ122	13% Yes (2) 88% No (14)
131. If #130 is Yes, was the change Planned by the IDT? CPRQ122a	100% Yes (2) (14 N/A)
132. If #130 is Yes, did the change meet the person's needs and/or preferences? CPRQ122b	100% Yes (2) (14 N/A)
133. Has the IDT process been adequate for assessing, planning, implementing and monitoring of services for this person? CPRQ123; '17IQR#7n	6% Yes (1) 56% Many (9) 38% Needs Impv (6)
SUPPORTED EMPLOYMENT	
134. Does (Name) have a current Person Centered Assessment?	6% Yes (1) 31% Many (5) 56% Needs Impv (9) 6% No (1)
135. Did this assessment address vocational interests, abilities and needs? CPRQ126; '17IQR#26a	22% Yes (2) 22% Needs Impv (2) 56% No (5) (7 N/A)
136. Did the individual participate personally in the Person Centered Assessment?	63% Yes (10) 38% No (6)
137. Did the Guardian participate in the Person Centered Assessment?	25% Yes (4) 75% No (12)
138. Is the individual engaged in the Informed Choice Project?	19% Yes (3) 81% No (13)
139. Has the individual been offered the opportunity to participate in work or job exploration including volunteer work and/or trial work opportunities? '17IQR#26e	33% Yes (3) 67% No (6) (7 N/A)

2018 Metro4 Region IQR Data Page 46 | 50

Question	2018 (sample=16)
140. If #139 is Yes, are these new experiences clearly documented in the ISP Work, Education and/or Volunteer History section?	67% Yes (2) 33% Many (1) (13 N/A)
141. If #139 is No, is the individual trying new discovery experiences in the community to determine interests, abilities, skills and needs?	0% Yes 17% Needs Impv (1) 83% No (5) (10 N/A)
142. Has the Guardian had the opportunity to gain information on how the individual responded during job exploration activities such as volunteering and/or trial work experiences?	44% Yes (4) 56% No (5) (7 N/A)
143. Has the individual received information regarding the range of employment options available to him/her? '17IQR#26c	22% Yes (2) 11% Many (1) 33% Needs Impv (3) 33% No (3) (7 N/A)
144. Has the Guardian received information regarding the range of employment options available for the individual?	33% Yes (3) 22% Needs Impv (2) 44% No (4) (7 N/A)
145. If there are barriers to employment, has the Team, including the individual, addressed how to overcome those barriers to employment and integrating clinical info., AT, & therapies as necessary '17IQR#27b	33% Yes (3) 22% Needs Impv (2) 44% No (4) (7 N/A)
146. If there are barriers to employment, has the Team addressed with the Guardian how to overcome those barriers to employment and integrating clinical info., AT, & therapies as necessary?	22% Yes (2) 11% Many (1) 67% No (6) (7 N/A)
147. Has the individual participated in work or volunteer activities during the past year?	44% Yes (4) 56% No (5) (7 N/A)
148. Has the individual identified what type of work or volunteer activities he/she would like to do?	33% Yes (3) 22% Needs Impv (2) 44% No (4) (7 N/A)
149. Does the Guardian support him/her working?	33% Yes (3) 67% No (6) (7 N/A)

2018 Metro4 Region IQR Data Page 47 | 50

Question	2018 (sample=16)
150. Is (Name) is involved in the DVR Outreach Project?	6% Yes (1) 94% No (15)
151. Is the individual engaged in Supported Employment? CPRQ129	33% Yes (3) 67% No (6) (7 N/A)
152. Is the individual Working in accordance with the following: CPRQ 130 '17IQR#28	11% Yes (1) 22% Many (2) 67% No (6) (7 N/A)
153. Does the person have a Career Development Plan? CPRQ128	0% Yes 69% Many (2) 33% Needs Impv (1) (13 N/A)
BEHAVIOR	
154. Is the person considered by the IDT to need behavior services now? CPRQ131; '17IQR#5d	56% Yes (9) 44% No (7)
155. Does the person need behavior services now? CPRQ132 '17IQR#11e	56% Yes (9) 44% No (7)
156. Have behavioral assessments been completed? CPRQ133	56% Yes (5) 22% Many (2) 22% Needs Impv (2) (7 N/A)
157. Does the person have a positive behavior support plan developed out of the behavior assessments that meets the person's needs? CPRQ134 '17IQR#5g	78% Yes (7) 22% Many (2) (7 N/A)
158. Has the staff been trained on the Positive Behavior Support Plan? CPRQ135; '17IQR#10d	89% Yes (8) 11% Many (1) (7 N/A)
159. If needed, does the person have a Behavior Crisis Intervention Plan that meets the person's needs? CPRQ 73a; '17IQR#5h	50% Yes (2) 50% No (2) (12 N/A)
160. Does the person receive behavioral services consistent with his/her needs? CPRQ 136 '17IQR#5i	78% Yes (7) 22% Many (2) (7 N/A)

2018 Metro4 Region IQR Data Page 48 | 50

Question	2018 (sample=16)
161. Are behavior support services integrated into the ISP? CPRQ 137; '17IQR#11d	89% Yes (8) 11% Many (1) (7 N/A)
ADAPTIVE EQUIPMENT / AUGMENTATIVE COMMUNICATION	
162. Has the person received all adaptive equipment needed? CPRQ138; '17IQR#25b	79% Yes (11) 14% Many (2) 7% Needs Impv (1) (2 N/A)
163. Has the person received all assistive technology needed? CPRQ139; '17IQR#25c	100% Yes (10) (6 N/A)
164. Do direct care staff know how to appropriately help the person use his/her equipment? '17IQR#25f	100% Yes (14) (2 N/A)
165. Is the person's equipment and technology in good repair?'17IQR#25d	92% Yes (12) 8% Many (1) (3 N/A)
166. Is the person's equipment/technology available in all appropriate environments? '17IQR#25e	86% Yes (12) 14% Many (2) (2 N/A)
167. Has the person received all communication assessments and services? CPRQ140; '17IQR#10b	92% Yes (11) 8% Many (1) (4 N/A)
INDIVIDUAL SERVICE PLANNING	
168. Does the person have an ISP that addresses live, work/learn, fun/relationships and health/other that correlates with the person's desires and capabilities, in accordance with DOH Regulations? CPRQ141 '17IQR#70	100% Yes (16)
169. Does the person have an ISP that contains a complete Vision Section that is based on a long-term view? CPRQ142 '17IQR#7a	50% Yes (8) 31% Many (5) 19% Needs Impv (3)
170. Does the person receive services and supports recommended in the ISP? CPRQ143; '17IQR#11a	100% Yes (16)
171. Does the person have adequate access to and use of generic services and natural supports? CPRQ144; '17IQR#33f	56% Yes (9) 38% Many (6) 6% Needs Impv (1)
172. Is the person integrated into the community? CPRQ145; '17IQR#29g	50% Yes (8) 13% Many (2)

2018 Metro4 Region IQR Data Page 49 | 50

Question	2018 (sample=16)
	31% Needs Impv (5) 6% No (1)
173. Overall is the ISP adequate to meet the person's needs? CPRQ146; '17IQR#7	0% Yes 69% Many (11) 31% Needs Impv (5)
174. Is the total program of the level of intensity adequate to meet this person's needs? CPRQ147; '17IQR#36	6% Yes (1) 63% Many (10) 31% Needs Imp (5)

2018 Metro4 Region IQR Data Page 50 | 50